

## **Structured Product Details**

Name Yield Optimization Note with Contingent Protection linked to Seagate Technology Public Ltd.

 Issue Size
 \$3.62 million

 Issue Price
 \$15.07

 Term
 6 Months

 Annualized Coupon
 11.60%

Pricing Date December 29, 2010
Issue Date December 31, 2010
Valuation Date June 24, 2011
Maturity Date June 30, 2011

 Issuer
 UBS

 CDS Rate
 45.02 bps

 Swap Rate
 0.46%

Reference Asset

Reference Asset

Seagate Technology Public Ltd. Co.'s stock

Initial Level
Conversion Price
Trigger Price
Dividend Rate
Implied Volatility
Delta¹

Seagate Technology Public
Ltd. Co.'s stock

\$15.07

\$15.07

\$11.30

0.00%
41.80%
0.37

Fair Price at Issue \$14.81 Realized Return 12.35%

CUSIP 90267F410 SEC Link www.sec.gov/Archives/edgar/ data/1114446/000139340111000004/ c206852 690577-424b2.htm

# Related Research

#### Research Papers:

www.slcg.com/research.php

- "Are Structured Products Suitable for Retail Investors?" December 2006.
- "Structured Products in the Aftermath of Lehman Brothers," November 2009.
- "What TiVo and JP Morgan Teach Us about Reverse Convertibles," June 2010.

Mike Yan, Ph.D., Senior Financial Economist, SLCG (+1) 703.539.6780 MikeYan@slcg.com

# Yield Optimization Note with Contingent Protection linked to Seagate Technology Public Ltd. Co.

# Description

Report Prepared On: 10/25/12

UBS issued \$3.62 million of Yield Optimization Note with Contingent Protection linked to Seagate Technology Public Ltd. Co. on December 31, 2010 at \$15.07 per note.

These notes are UBS-branded single observation reverse convertibles. Single observation reverse convertibles pay periodic interest coupons and at maturity convert into shares of the reference security if the price of the reference security at the notes' maturity is below the trigger price determined when the notes were issued.

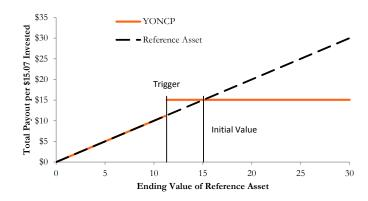
These 6-month notes pay monthly coupons at an annualized rate of 11.60%. In addition to the monthly coupons, on June 30, 2011 investors will receive the market value of one share of Seagate Technology Public Ltd. Co.'s stock if on June 24, 2011 Seagate Technology Public Ltd. Co.'s stock closes below \$11.30 (75% of Seagate Technology Public Ltd. Co.'s stock price on December 29, 2010). Otherwise, investors will receive the \$15.07 face value per note.

### **Valuation**

This UBS single observation reverse convertible linked to Seagate Technology Public Ltd. Co.'s stock can be valued as a combination of a note from UBS and a short European out-of-the-money cash-or-nothing put option, and a short European out-of-the-money put option on Seagate Technology Public Ltd. Co.'s stock. For reasonable valuation inputs this note was worth \$14.81 per \$15.07 when it was issued on December 31, 2010 because investors were effectively being paid only \$0.81 for giving UBS options which were worth \$1.06.

There is no active secondary market for most structured products. Structured products, including this note, therefore are much less liquid than simple stocks, bonds, notes and mutual funds. Investors are likely to receive less than the structured product's estimated market value if they try to sell the structured product prior to maturity. Our valuations do not incorporate this relative lack of liquidity and therefore should be considered an upper bound on the value of the structured product.

#### Payoff Curve at Maturity




The payoff diagram shows the final payoff of this note given Seagate Technology Public Ltd. Co.'s stock price (horizontal axis). For comparison, the dashed line shows the payoff if you invested in Seagate Technology Public Ltd. Co.'s stock directly.

#### Principal Payback Table

Seagate Technology Public Ltd. Co.'s Stock	Note Payoff
\$0.00	\$0.00
\$1.51	\$1.51
\$3.01	\$3.01
\$4.52	\$4.52
\$6.03	\$6.03
\$7.54	\$7.54
\$9.04	\$9.04
\$10.55	\$10.55
\$12.06	\$15.07
\$13.56	\$15.07
\$15.07	\$15.07
\$16.58	\$15.07
\$18.08	\$15.07
\$19.59	\$15.07
\$21.10	\$15.07
\$22.61	\$15.07

#### Maturity Payoff Diagram



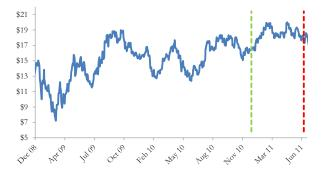
The contingent payoffs of this Yield Optimization Note with Contingent Protection.

# **Analysis**

This single observation reverse convertible's 11.60% coupon rate is higher than the yield UBS paid on its straight debt but, in addition to UBS's credit risk, investors bear the risk that they will receive shares of Seagate Technology Public Ltd. Co.'s stock when those shares are worth substantially less than the face value of the note at maturity.

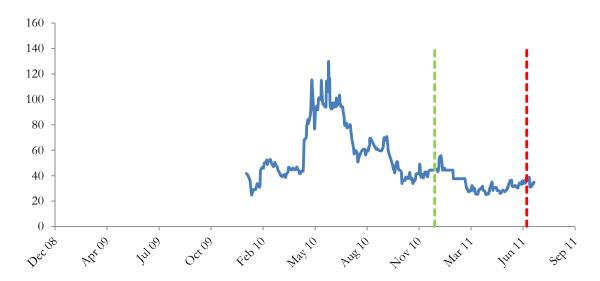
Investors purchasing these reverse convertibles effectively sell put options to UBS and post the note's issue price as collateral to secure satisfaction of the investors' obligations under the option contracts. UBS pays investors a "coupon" that is part payment for the put options and part interest on the investors' posted collateral. This reverse convertible is fairly priced if and only if the difference between the reverse convertible's "coupon rate" and interest paid on UBS's straight debt equals the value of the put option investors are giving to UBS. Whether this reverse convertible is suitable or not is identically equivalent to whether selling put options on the reference stock at the option premium being paid by UBS was suitable for the investor.

# **UBS's Stock Price**



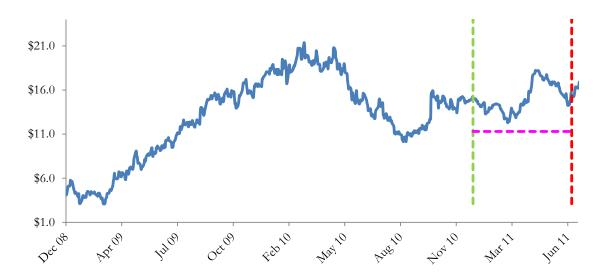
The graph above shows the adjusted closing price of the issuer UBS for the past several years. The stock price of the issuer is an indication of the sinancial strength of UBS. The adjusted price shown above incorporates any stock split, reverse stock split, etc.

## UBS's CDS Rate



Credit default swap (CDS) rates are the market price that investors require to bear credit risk of an issuer such as UBS. CDS rates are usually given in basis points (bps). One basis point equals 0.01%. Higher CDS rates reflect higher perceived credit risk, higher required yields, and therefore lower market value of UBS's debt, including outstanding Yield Optimization Note with Contingent Protection. Fluctuations in UBS's CDS rate impact the market value of the notes in the secondary market.

#### Seagate Technology Public Ltd. Co.'s Stock Price

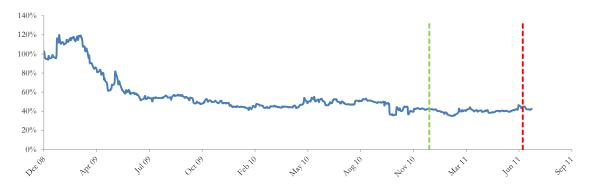


The graph above shows the historical levels of Seagate Technology Public Ltd. Co.'s stock for the past several years. The final payoff of this note is determined by Seagate Technology Public Ltd. Co.'s stock price correspond to a greater uncertainty in the final payout of this Yield Optimization Note with Contingent Protection.

#### Realized Payoff

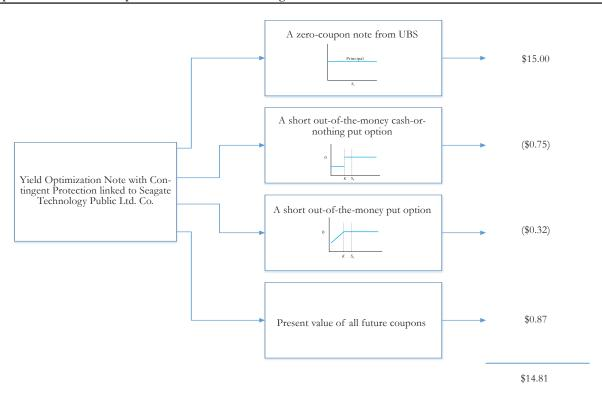
This note matured on June 30, 2011 and investors received \$15.07 per note.

#### Reference Asset Seagate Technology Public Ltd. Co.'s Stock's Implied Volatility



The annualized implied volatility of Seagate Technology Public Ltd. Co.'s stock on December 29, 2010 was 41.80%, meaning that options contracts on Seagate Technology Public Ltd. Co.'s stock were trading at prices that reflect an expected annual volatility of 41.80%. The higher the implied volatility, the larger the expected fluctuations of Seagate Technology Public Ltd. Co.'s stock price and of the Note's market value during the life of the Notes.

#### Decomposition of this Yield Optimization Note with Contingent Protection



This note can be decomposed into different components, and each component can be valued separately. The chart above shows the value of each component of this Yield Optimization Note with Contingent Protection.

- Delta measures the sensitivity of the price of the note to the Seagate Technology Public Ltd. Co's stock price on December 29, 2010.
   CDS rates can be considered a measure of the probability that an issuer will default over a certain period of time and the likely loss given a default. The lower the CDS rate, the lower the default probability. CDS rate is given in basis points (1 basis point equals 0.01%), and is considered as a market premium, on top of the risk-free rate, that investors require to insure against a potential default.
   Fair price evaluation is based on the Black-Scholes model of the Seagate Technology Public Ltd. Co's stock on December 29, 2010.
   Calculated payout at maturity is only an approximation, and may differ from actual payouts at maturity.
   Our evaluation does not include any transaction fees, broker commissions, or liquidity discounts on the notes.