

Structured Product Details

	Phoenix Autocallable Optimization Securities with ingent Protection linked to Amazon.com, Inc.
Issue Size	\$2.45 million
Issue Price	\$10
Term	12 Months
Annualized Coupon	15.40%
Pricing Date	December 6, 2010
Issue Date	December 9, 2010
Valuation Date	December 7, 2011
Maturity Date	December 13, 2011
Issuer	UBS
CDS Rate	45.77 bps
Swap Rate	0.78%
Reference Asset	Amazon.com, Inc.'s stock
Initial Level	\$178.05
Dividend Rate	0.00%
Implied Volatility	37.49%

Fair Price at Issue	\$9.76
CUSIP SEC Link	90267F287 www.sec.gov/Archives/edgar/ data/1114446/000139340110000628/ c204821_690567-424b2.htm

Report Prepared On: 01/10/13

Phoenix Autocallable Optimization Securities with Contingent Protection linked to Amazon.com, Inc.

Description

UBS issued \$2.45 million of Phoenix Autocallable Optimization Securities with Contingent Protection linked to Amazon.com, Inc. on December 9, 2010 at \$10 per note.

Structured Products Research Report

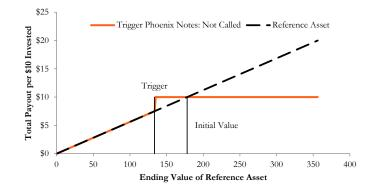
These 12-month notes are UBS-branded reverse convertible notes. On the quarterly coupon observation date, if the notes are not called back, they pay either quarterly coupon at an annualized rate of 15.40% if Amazon.com, Inc.'s stock price closes above the coupon barrier \$133.54, or no coupon if the stock price closes below the barrier. The first coupon observation date is March 7, 2011. This autocallable notes will be called back if the reference stock price on any quarterly call observation date after March 7, 2011 exceeds the initial stock price \$178.05. In this case, investors receive the principal plus any unpaid coupons. At maturity, the notes convert into shares of the reference security—0.06 share of Amazon.com, Inc.'s stock in this case—if the market value of the reference stock at the note's maturity is below the trigger price \$133.54 (75% of the reference asset on December 6, 2010). Otherwise, investors will receive the \$10 face value.

Valuation

This note can be viewed as a combination of a zero-coupon note from UBS, a series of contingent coupon payments, and a short put option on the reference asset. For reasonable valuation inputs this note was worth \$9.76 per \$10 face value when it was issued on December 9, 2010, including \$9.93 for the present value of the zero-coupon note, (\$0.82) for the short put options, and \$0.65 for the present value of all future contingent coupon payments.

There is no active secondary market for most structured products. Structured products, including this note, therefore are much less liquid than simple stocks, bonds, notes and mutual funds. Investors are likely to receive less than the structured product's estimated market value if they try to sell the structured product prior to maturity. Our valuations do not incorporate this relative lack of liquidity and therefore should be considered an upper bound on the value of the structured product.

Payoff Curve at Maturity



The payoff diagram shows the final payoff of this note given Amazon.com, Inc.'s stock price (horizontal axis). For comparison, the dashed line shows the payoff if you invested in Amazon.com, Inc.'s stock directly.

Mike Yan, Ph.D., Senior Financial Economist, SLCG (+1) 703.539.6780 MikeYan@slcg.com

FIND SLCG STRUCTURED PRODUCTS RESEARCH AT www.SLCG.com

© 2012 SECURITIES LITIGATION & CONSULTING GROUP. ALL RIGHTS RESERVED. 3998 FAIR RIDGE DRIVE, SUITE 250, FAIRFAX, VA 22033 | MAIN (703) 246-9380 | INFO@SLCG.COM 100 WILSHIRE BLVD, SUITE 950, SANTA MONICA, CA 90401 | MAIN (310) 917-1075

Related Research

Research Papers:

www.slcg.com/research.php

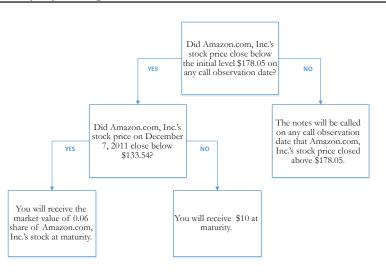
- "Are Structured Products Suitable for Retail Investors?" December 2006.
- "Structured Products in the Aftermath of Lehman Brothers," November 2009.
- "What TiVo and JP Morgan Teach Us about Reverse Convertibles," June 2010.

× ,

Principal Payback Table

Amazon.com, Inc.'s Stock	Note Payoff
\$0.00	\$0.00
\$17.81	\$1.00
\$35.61	\$2.00
\$53.42	\$3.00
\$71.22	\$4.00
\$89.03	\$5.00
\$106.83	\$6.00
\$124.64	\$7.00
\$142.44	\$10.00
\$160.25	\$10.00
\$178.05	\$10.00
\$195.86	\$10.00
\$213.66	\$10.00
\$231.47	\$10.00
\$249.27	\$10.00
\$267.08	\$10.00

Maturity Payoff Diagram



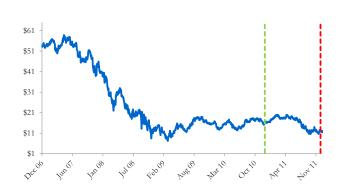
The contingent payoffs of this Phoenix Autocallable Optimization Security with Contingent Protection.

Analysis

The 15.40% coupon rate on this Phoenix Autocallable Optimization Security with Contingent Protection is higher than those paid by UBS on its straight debts but, in addition to UBS's credit risk, investors bear the risk that, 1) the note may be called; 2) the note may pay zero coupon because of the coupon contingency; 3) and the note will be converted into shares of Amazon.com, Inc.'s stock when Amazon.com, Inc.'s stock is worth substantially less than the face value of the note.

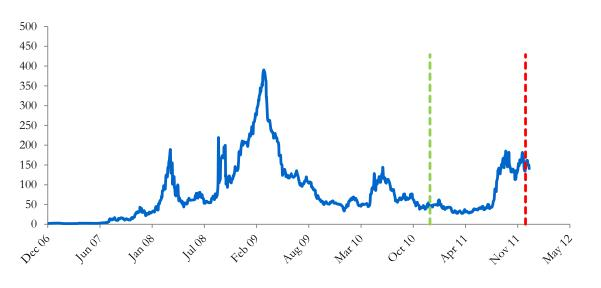
Investors purchasing these autocallable phoenix notes effectively sell contingent put options to UBS and post the note's issue price as collateral to secure satisfaction of the investors' obligations under the option contracts. UBS pays investors a contingent coupon that is part payment for the put options and part interest on the investors' posted collateral. This Phoenix Autocallable Optimization Security with Contingent Protection is fairly priced if and only if the difference between the contingent coupon and interest paid on UBS's straight debt equals the value of the contingent put options investors are giving to UBS. Whether this Phoenix Autocallable Optimization Security with Contingent Protection is suitable or not is identically equivalent to whether selling put options on the reference stock at the option premium being paid by UBS was suitable for the investor.

UBS's Stock Price



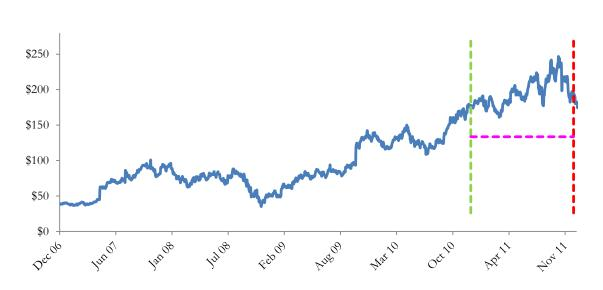
The graph above shows the adjusted closing price of the issuer UBS for the past several years. The stock price of the issuer is an indication of the financial strength of UBS. The adjusted price shown above incorporates any stock split, reverse stock split, etc.





Credit default swap (CDS) rates are the market price that investors require to bear credit risk of an issuer such as UBS. CDS rates are usually given in basis points (bps). One basis point equals 0.01%. Higher CDS rates reflect higher perceived credit risk, higher required yields, and therefore lower market value of UBS's debt, including outstanding Phoenix Autocallable Optimization Security with Contingent Protection. Fluctuations in UBS's CDS rate impact the market value of the notes in the secondary market.

Amazon.com, Inc.'s Stock Price

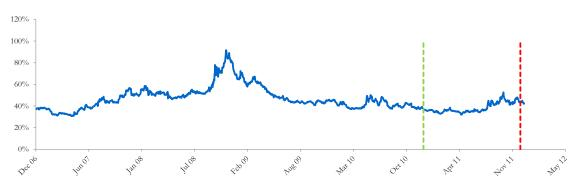


The graph above shows the historical levels of Amazon.com, Inc.'s stock for the past several years. The final payoff of this note is determined by Amazon.com, Inc.'s stock price at maturity. Higher fluctuations in Amazon.com, Inc.'s stock price correspond to a greater uncertainty in the final payout of this Phoenix Autocallable Optimization Security with Contingent Protection.

Realized Payoff

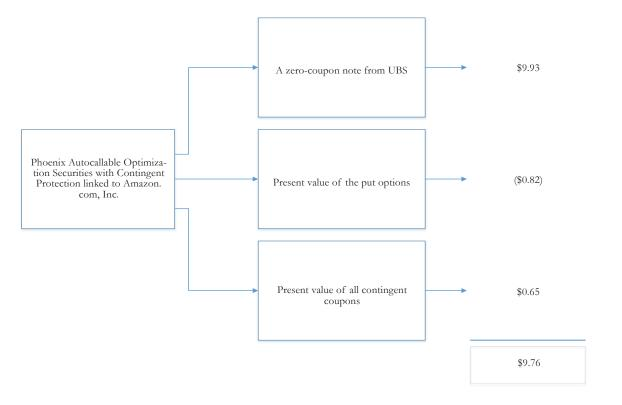
This note was early terminated on June 7, 2011 due to its automatic call feature. The Amazon.com, Inc.'s stock price on June 7, 2011 was \$187.55, higher than the initial level \$178.05. Investors received \$10 per note plus any unpaid coupons.





The annualized implied volatility of Amazon.com, Inc.'s stock on December 6, 2010 was 37.49%, meaning that options contracts on Amazon.com, Inc.'s stock were trading at prices that reflect an expected annual volatility of 37.49%. The higher the implied volatility, the larger the expected fluctuations of Amazon.com, Inc.'s stock price and of the Note's market value during the life of the Notes.

Decomposition of this Phoenix Autocallable Optimization Security with Contingent Protection



This note can be decomposed into different components, and each component can be valued separately. The chart above shows the value of each component of this Phoenix Autocallable Optimization Security with Contingent Protection.

- Delta measures the sensitivity of the price of the note to the Amazon.com, Inc.'s stock price on December 6, 2010.
 CDS rates can be considered a measure of the probability that an issuer will default over a certain period of time and the likely loss given a default. The lower the CDS rate, the lower the default probability. CDS rate is given in basis points (1 basis point equals 0.01%), and is considered as a market premium, on top of the risk-free rate, that investors require to insure against a potential default.
 Fair price evaluation is based on the Black-Scholes model of the Amazon.com, Inc.'s stock on December 6, 2010.
 Calculated payout at maturity is only an approximation, and may differ from actual payouts at maturity.
 Our evaluation does not include any transaction fees, broker commissions, or liquidity discounts on the notes.

©2012 Securities Litigation and Consulting Group. All Rights Reserved. This research report and its contents are for informational and educational purposes only. The views and opinions on this document are those of the authors and should not be considered investment advice. Decisions based on information obtained from this document are your sole responsibility, and before making any decision on the basis of this information, you should consider whether the information is appropriate in light of your particular investment needs, objectives and financial circumstances. Investors should seek financial advice regarding the suitability of investing in any securities or following any investment strategies.