

Structured Product Details

Name Reverse Convertible Note linked to Sprint Nextel Corp.

\$444,000
\$1,000
3 Months
17.00%
October 19, 2010

Valuation Date
Maturity Date

October 22, 2010

January 19, 2011

January 24, 2011

 Issuer
 UBS

 CDS Rate
 49.56 bps

 Swap Rate
 0.29%

Reference Asset Sprint Nextel Corp.'s stock

Initial Level	\$4.57
Conversion Price	\$4.57
Trigger Price	\$3.66
Dividend Rate	0.00%
Implied Volatility	49.02%
Delta ¹	0.47

Fair Price at Issue \$956.49 Realized Return 17.82%

CUSIP 902674CL2
SEC Link www.sec.gov/Archives/edgar/
data/1114446/000119312510233563/d424b2.htm

Related Research

Research Papers:

www.slcg.com/research.php

- "Are Structured Products Suitable for Retail Investors?" December 2006.
- "Structured Products in the Aftermath of Lehman Brothers," November 2009.
- "What TiVo and JP Morgan Teach Us about Reverse Convertibles," June 2010.

Reverse Convertible Note linked to Sprint Nextel Corp.

Description

Report Prepared On: 10/29/12

UBS issued \$444,000 of Reverse Convertible Note linked to Sprint Nextel Corp. on October 22, 2010 at \$1,000 per note.

These notes are UBS-branded reverse convertibles. Reverse convertibles pay periodic interest coupons and at maturity convert into shares of the reference security if the price of the reference stock at the notes' maturity is below its price when the notes were issued and had closed below a specified "trigger" during the term of the notes.

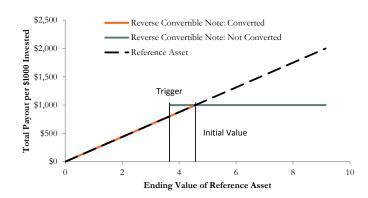
These 3-month notes pay monthly coupons at an annualized rate of 17.00%. In addition to the monthly coupons, at maturity on January 24, 2011 investors will receive the market value of 218.82 shares of Sprint Nextel Corp.'s stock if on January 19, 2011 Sprint Nextel Corp.'s stock price closes below \$4.57 (Sprint Nextel Corp.'s stock price on October 19, 2010) and had ever closed at or below \$3.66 during the term of the notes. Otherwise, investors will receive the \$1,000 face value per note.

Valuation

This UBS reverse convertible linked to Sprint Nextel Corp.'s stock can be valued as a combination of a note from UBS and a short down-and-in, at-the-money put option on Sprint Nextel Corp.'s stock. For reasonable valuation inputs this note was worth \$956.49 per \$1,000 when it was issued on October 22, 2010 because investors were effectively being paid only \$40.49 for giving UBS an option which was worth \$83.99.

There is no active secondary market for most structured products. Structured products, including this note, therefore are much less liquid than simple stocks, bonds, notes and mutual funds. Investors are likely to receive less than the structured product's estimated market value if they try to sell the structured product prior to maturity. Our valuations do not incorporate this relative lack of liquidity and therefore should be considered an upper bound on the value of the structured product.

Payoff Curve at Maturity



The payoff diagram shows the final payoff of this note given Sprint Nextel Corp.'s stock price (horizontal axis). For comparison, the dashed line shows the payoff if you invested in Sprint Nextel Corp.'s stock directly.

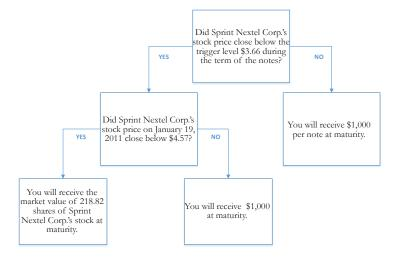
Geng Deng, Ph.D., FRM

Director, SLCG (+1) 703.890.0741 GengDeng@slcg.com

Principal Payback Table

Sprint Nex- tel Corp.'s Stock	Converted Note Payoff	Non-Con- verted Note Payoff
\$0.00	\$0.00	
\$0.46	\$100.00	
\$0.91	\$200.00	
\$1.37	\$300.00	
\$1.83	\$400.00	
\$2.29	\$500.00	
\$2.74	\$600.00	
\$3.20	\$700.00	
\$3.66	\$800.00	
\$4.11	\$900.00	\$1,000.00
\$4.57	\$1,000.00	\$1,000.00
\$5.03	\$1,000.00	\$1,000.00
\$5.48	\$1,000.00	\$1,000.00
\$5.94	\$1,000.00	\$1,000.00
\$6.40	\$1,000.00	\$1,000.00
\$6.86	\$1,000.00	\$1,000.00

Maturity Payoff Diagram



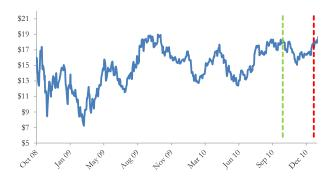
The contingent payoffs of this Reverse Convertible Note.

Analysis

This reverse convertible's 17.00% coupon rate is higher than the yield UBS paid on its straight debt but, in addition to UBS's credit risk, investors bear the risk that they will receive shares of Sprint Nextel Corp.'s stock when they are worth substantially less than the face value of the note at maturity.

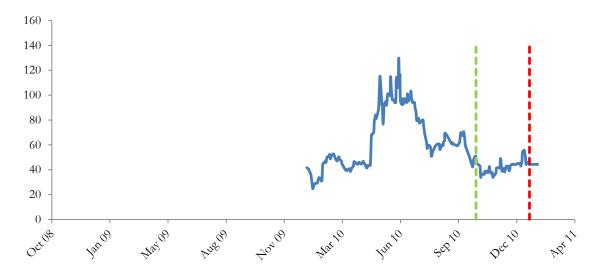
Investors purchasing reverse convertibles effectively sell put options to UBS and post the options and part interest on the investors' posted collateral. This reverse convertible is fairly priced if and only if the excess of the reverse convertible's "coupon rate" above the interest UBS pays on its straight debt equals the value of the put option investors are giving to UBS. Whether the reverse convertible is suitable or not is equivalent to whether selling put options on the reference stock at the option premium being paid by UBS was suitable for the investor.

UBS's Stock Price



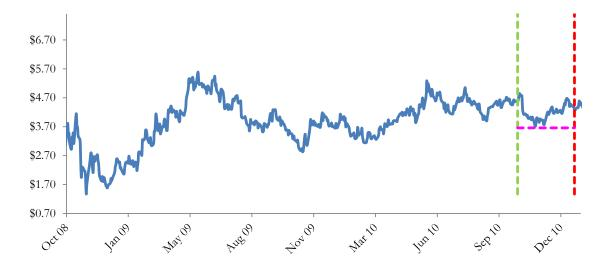
The graph above shows the adjusted closing price of the issuer UBS for the past several years. The stock price of the issuer is an indication of the financial strength of UBS. The adjusted price shown above incorporates any stock split, reverse stock split, etc.

UBS's CDS Rate



Credit default swap (CDS) rates are the market price that investors require to bear credit risk of an issuer such as UBS. CDS rates are usually given in basis points (lpps). One basis point equals 0.01%. Higher CDS rates reflect higher perceived credit risk, higher required yields, and therefore lower market value of UBS's debt, including outstanding Reverse Convertible Note. Fluctuations in UBS's CDS rate impact the market value of the notes in the secondary market.

Sprint Nextel Corp.'s Stock Price

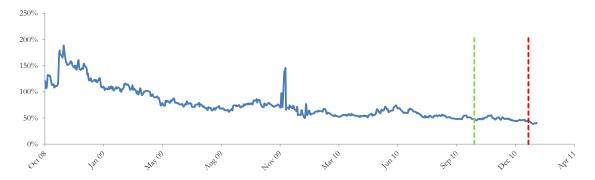


The graph above shows the historical levels of Sprint Nextel Corp.'s stock for the past several years. The final payoff of this note is determined by Sprint Nextel Corp.'s stock price at maturity. Higher fluctuations in Sprint Nextel Corp.'s stock price correspond to a greater uncertainty in the final payout of this Reverse Convertible Note.

Realized Payoff

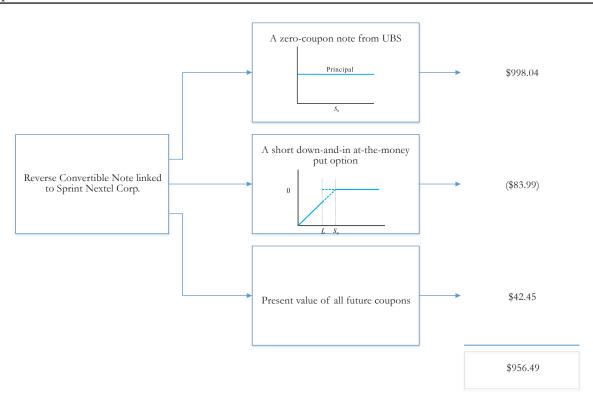
This note matured on January 24, 2011 and investors received \$1,000.00 per note.

Reference Asset Sprint Nextel Corp.'s Stock's Implied Volatility



The annualized implied volatility of Sprint Nextel Corp.'s stock on October 19, 2010 was 49.02%, meaning that options contracts on Sprint Nextel Corp.'s stock were trading at prices that reflect an expected annual volatility of 49.02%. The higher the implied volatility, the larger the expected fluctuations of Sprint Nextel Corp.'s stock price and of the Note's market value during the life of the Notes.

Decomposition of this Reverse Convertible Note



This note can be decomposed into different components, and each component can be valued separately. The chart above shows the value of each component of this Reverse Convertible Note.

- Delta measures the sensitivity of the price of the note to the Sprint Nextel Corp's stock price on October 19, 2010.
 CDS rates can be considered a measure of the probability that an issuer will default over a certain period of time and the likely loss given a default. The lower the CDS rate, the lower the default probability. CDS rate is given in basis points (1 basis point equals 0.01%), and is considered as a market premium, on top of the risk-free rate, that investors require to insure against a potential default.
 Fair price evaluation is based on the Black-Scholes model of the Sprint Nextel Corp's stock on October 19, 2010.
 Calculated payout at maturity is only an approximation, and may differ from actual payouts at maturity.
 Our evaluation does not include any transaction fees, broker commissions, or liquidity discounts on the notes.