

Structured Product Details

| Name | Buffered PLUS linked to iShares FTSE China 25 Index Fund | |
|--|---|--|
| Issue Size Issue Price Term Annualized Co | \$7.61 million \$10 18 Months 0.00% | |
| Pricing Date Issue Date Valuation Date Maturity Date | December 28, 2012 January 3, 2013 e June 30, 2014 July 3, 2014 | |
| Issuer CDS Rate Swap Rate | Morgan Stanley 72.43 bps 0.62% | |
| Reference Ass Initial Leve Dividend R Implied Vol Delta ¹ | Index Fund \$39.55 ate 2.34% | |
| Fair Price at Issue \$9.47 | | |
| CUSIP SEC Link | 61761M185 www.sec.gov/Archives/edgar/ ata/895421/000095010312006767/dp34918_ fwp-ps489.htm | |

Structured Products Research Report

Report Prepared On: 08/02/13

Buffered PLUS linked to iShares FTSE China 25 Index Fund

Description

Morgan Stanley issued \$7.61 million of Buffered PLUS linked to iShares FTSE China 25 Index Fund on January 3, 2013 at \$10 per note.

These notes are Morgan Stanley-branded Buffered PLUS securities that do not pay periodic coupons, but instead pay a single amount at maturity depending on the final level of iShares FTSE China 25 Index Fund.

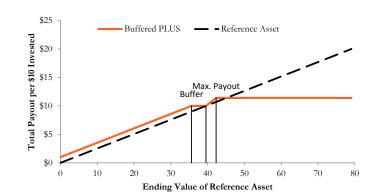
If on June 30, 2014 iShares FTSE China 25 Index Fund's share price is higher than \$39.55, but lower than \$42.32, the notes pay a return equal to the percentage increase in iShares FTSE China 25 Index Fund multiplied by 2.0, up to a cap of 14.00%. If on June 30, 2014 the refe is below \$39.55 but not below \$35.60, investors receive \$10 face value per note. If iShares FTSE China 25 Index Fund's share price on June 30, 2014 is lower than \$35.60, investors receive face value per note reduced by the amount the reference asset is below \$35.60 as a percent of the initial level, \$39.55.

Valuation

This product can be valued as a combination of a note from Morgan Stanley, one short out-of-the-money put option, two long at-the-money call options, and two short out-of-the-money call options. For reasonable valuation inputs this note was worth \$9.47 when it was issued on January 3, 2013 because the value of the options investors gave Morgan Stanley plus the interest investors would have received on Morgan Stanley's straight debt was worth \$0.53 more than the options investors received from Morgan Stanley.

There is no active secondary market for most structured products. Structured products, including this note, therefore are much less liquid than simple stocks, bonds, notes and mutual funds. Investors are likely to receive less than the structured product's estimated market value if they try to sell the structured product prior to maturity. Our valuations do not incorporate this relative lack of liquidity and therefore should be considered an upper bound on the value of the structured product.

Payoff Curve at Maturity



The payoff diagram shows the final payoff of this note given iShares FTSE China 25 Index Fund's share price (horizontal axis). For comparison, the dashed line shows the payoff if you invested in iShares FTSE China 25 Index Fund directly.

Related Research

Research Papers:

www.slcg.com/research.php

- "Are Structured Products Suitable for Retail Investors?" December 2006.
- *"Structured Products in the Aftermath of Lehman Brothers,"* November 2009.
- "What TiVo and JP Morgan Teach Us about Reverse Convertibles," June 2010.

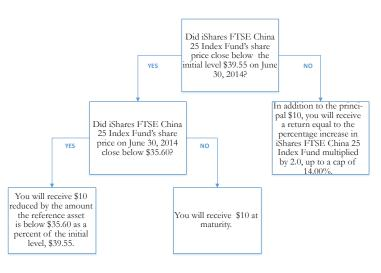
Tim Husson, Ph.D., Senior Financial Economist, SLCG (+1) 703.890.0743 TimHusson@slcg.com

FIND SLCG STRUCTURED PRODUCTS RESEARCH AT www.SLCG.com © 2012 SECURITIES LITIGATION & CONSULTING GROUP. ALL RIGHTS RESERVED. 3998 FAIR RIDGE DRIVE, SUITE 250, FAIRFAX, VA 22033 | MAIN (703) 246-9380 | INFO@SLCG.COM 100 WILSHIRE BLVD, SUITE 950, SANTA MONICA, CA 90401 | MAIN (310) 917-1075

Principal Payback Table

| iShares FTSE China 25 Index Fund | Note Payoff |
|-------------------------------------|-------------|
| \$0.00 | \$1.00 |
| \$3.96 | \$2.00 |
| \$7.91 | \$3.00 |
| \$11.87 | \$4.00 |
| \$15.82 | \$5.00 |
| \$19.78 | \$6.00 |
| \$23.73 | \$7.00 |
| \$27.69 | \$8.00 |
| \$31.64 | \$9.00 |
| \$35.60 | \$10.00 |
| \$39.55 | \$10.00 |
| \$43.51 | \$11.40 |
| \$47.46 | \$11.40 |
| \$51.42 | \$11.40 |
| \$55.37 | \$11.40 |
| \$59.33 | \$11.40 |

Maturity Payoff Diagram

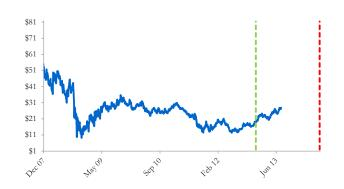


The contingent payoffs of this Buffered PLUS.

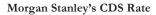
Analysis

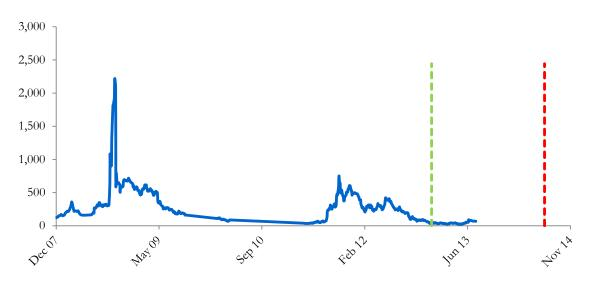
This Buffered PLUS pays investors the increase in iShares FTSE China 25 Index Fund multiplied by 2.0 capped at 14.00%, but if iShares FTSE China 25 Index Fund declines over the term of the note, investors will suffer losses equal to the percentage decline in iShares FTSE China 25 Index Fund. In addition, investors bear the credit risk of Morgan Stanley. Investors purchasing this Buffered PLUS effectively sell at-the-money put and out-of-the-money call options to Morgan Stanley, buy at-the-money call options, and a zero-coupon note from Morgan Stanley. This Buffered PLUS is fairly priced if and only if the market value of the options investors received from Morgan Stanley equals the market value of the options investors gave Morgan Stanley plus the interest investors would have received on Morgan Stanley's straight debt.

Morgan Stanley's Stock Price

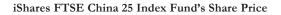


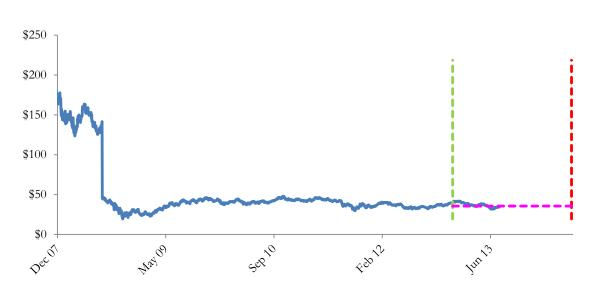
The graph above shows the adjusted closing price of the issuer Morgan Stanley for the past several years. The stock price of the issuer is an indication of the financial strength of Morgan Stanley. The adjusted price shown above incorporates any stock split, reverse stock split, etc.





Credit default swap (CDS) rates are the market price that investors require to bear credit risk of an issuer such as Morgan Stanley. CDS rates are usually given in basis points (bps). One basis point equals 0.01%. Higher CDS rates reflect higher perceived credit risk, bigher required yields, and therefore lower market value of Morgan Stanley's debt, including outstanding Buffered PLUS. Fluctuations in Morgan Stanley's CDS rate impact the market value of the notes in the secondary market.



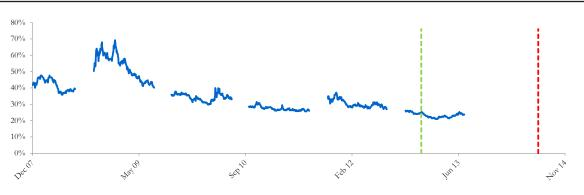


The graph above shows the historical levels of iShares FTSE China 25 Index Fund for the past several years. The final payoff of this note is determined by iShares FTSE China 25 Index Fund's share price at maturity. Higher fluctuations in iShares FTSE China 25 Index Fund's share price correspond to a greater uncertainty in the final payout of this Buffered PLUS.

Realized Payoff

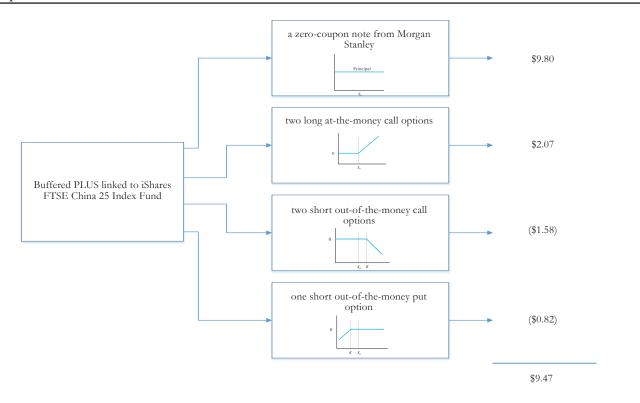
This product will mature on July 3, 2014.

Reference Asset iShares FTSE China 25 Index Fund's Implied Volatility



The annualized implied volatility of iShares FTSE China 25 Index Fund on December 28, 2012 was 25.16%, meaning that options contracts on iShares FTSE China 25 Index Fund were trading at prices that reflect an expected annual volatility of 25.16%. The higher the implied volatility, the larger the expected fluctuations of iShares FTSE China 25 Index Fund's share price and of the Note's market value during the life of the Notes.

Decomposition of this Buffered PLUS



This note can be decomposed into different components, and each component can be valued separately. The chart above shows the value of each component of this Buffered PLUS.

- Delta measures the sensitivity of the price of the note to the iShares FTSE China 25 Index Fund's share price on December 28, 2012.
 CDS rates can be considered a measure of the probability that an issuer will default over a certain period of time and the likely loss given a default. The lower the CDS rate, the lower the default probability. CDS rate is given in basis points (1 basis point equals 0.01%), and is considered as a market premium, on top of the risk-free rate, that investors require to insure against a potential default.
 Fair price evaluation is based on the Black-Scholes model of the iShares FTSE China 25 Index Fund on December 28, 2012.
 Calculated payout at maturity is only an approximation, and may differ from actual payouts at maturity.
 Our evaluation does not include any transaction fees, broker commissions, or liquidity discounts on the notes.

©2012 Securities Litigation and Consulting Group. All Rights Reserved. This research report and its contents are for informational and educational purposes only. The views and opinions on this document are those of the authors and should not be considered investment advice. Decisions based on information obtained from this document are your sole responsibility, and before making any decision on the basis of this information, you should consider whether the information is appropriate in light of your particular investment needs, objectives and financial circumstances. Investors should seek financial advice regarding the suitability of investing in any securities or following any investment strategies.