

## Structured Product Details

Name	Contingent Income Auto-Callable Securities linked to Apple Inc	
Issue Size Issue Price Term Annualized Co	\$14.90 million \$10 36 Months 10.00%	
Pricing Date Issue Date Valuation Dat Maturity Date		
Issuer CDS Rate Swap Rate	Morgan Stanley 209.77 bps 0.44%	
Reference Ass	et Apple, Inc.'s stock	
Initial Leve Dividend R Implied Vol	ate 0.40%	
Fair Price at I	ssue \$9.30	
CUSIP SEC Link	61755S719 www.sec.gov/Archives/edgar/ data/895421/000095010312005201/	

dp33296\_424b2-ps350.htm

Structured Products Research Report

Report Prepared On: 04/19/13

# **Contingent Income Auto-Callable Securities linked to Apple Inc**

# Description

Morgan Stanley issued \$14.90 million of Contingent Income Auto-Callable Securities linked to Apple Inc on October 3, 2012 at \$10 per note.

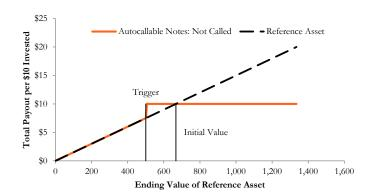
These 36-month notes are UBS-branded reverse convertible notes. On the quarterly coupon observation date, if the notes are not called back, they pay either quarterly coupon at an annualized rate of 10.00% if Apple, Inc.'s stock price closes above the coupon barrier \$500.44, or no coupon if the stock price closes below the barrier. The first coupon observation date is December 30, 2012. This autocallable notes will be called back if the reference stock price on any quarterly call observation date after December 30, 2012 exceeds the initial stock price \$667.26. In this case, investors receive the principal plus any unpaid coupons. At maturity, the notes convert into shares of the reference security—0.01 share of Apple, Inc.'s stock in this case—if the market value of the reference stock at the note's maturity is below the trigger price \$500.44 (75% of the reference asset on September 28, 2012). Otherwise, investors will receive the \$10 face value.

# Valuation

This note can be viewed as a combination of a zero-coupon note from Morgan Stanley, a series of contingent coupon payments, and a short put option on the reference asset. For reasonable valuation inputs this note was worth \$9.30 per \$10 face value when it was issued on October 3, 2012, including \$9.73 for the present value of the zero-coupon note, (\$0.98) for the short put options, and \$0.55 for the present value of all future contingent coupon payments.

There is no active secondary market for most structured products. Structured products, including this note, therefore are much less liquid than simple stocks, bonds, notes and mutual funds. Investors are likely to receive less than the structured product's estimated market value if they try to sell the structured product prior to maturity. Our valuations do not incorporate this relative lack of liquidity and therefore should be considered an upper bound on the value of the structured product.

## Payoff Curve at Maturity



The payoff diagram shows the final payoff of this note given Apple, Inc.'s stock price (borizontal axis). For comparison, the dashed line shows the payoff if you invested in Apple, Inc.'s stock directly.

**Tim Dulaney, Ph.D.,** Senior Financial Economist, SLCG (+1) 703.539.6777 TimDulaney@slcg.com

FIND SLCG STRUCTURED PRODUCTS RESEARCH AT www.SLCG.com

© 2012 SECURITIES LITIGATION & CONSULTING GROUP. ALL RIGHTS RESERVED. 3998 FAIR RIDGE DRIVE, SUITE 250, FAIRFAX, VA 22033 | MAIN (703) 246-9380 | INFO@SLCG.COM 100 WILSHIRE BLVD, SUITE 950, SANTA MONICA, CA 90401 | MAIN (310) 917-1075

**Related Research** 

#### **Research Papers:**

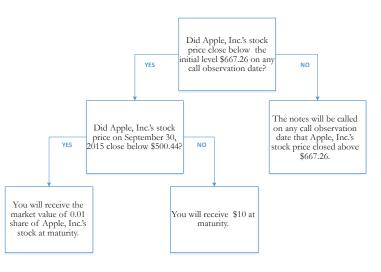
www.slcg.com/research.php

- "Are Structured Products Suitable for Retail Investors?" December 2006.
- *"Structured Products in the Aftermath of Lehman Brothers,"* November 2009.
- "What TiVo and JP Morgan Teach Us about Reverse Convertibles," June 2010.

### Principal Payback Table

Apple, Inc.'s Stock	Note Payoff
\$0.00	\$0.00
\$66.73	\$1.00
\$133.45	\$2.00
\$200.18	\$3.00
\$266.90	\$4.00
\$333.63	\$5.00
\$400.36	\$6.00
\$467.08	\$7.00
\$533.81	\$10.00
\$600.53	\$10.00
\$667.26	\$10.00
\$733.99	\$10.00
\$800.71	\$10.00
\$867.44	\$10.00
\$934.16	\$10.00
\$1,000.89	\$10.00

#### Maturity Payoff Diagram



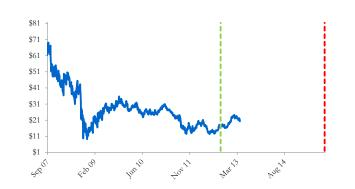
The contingent payoffs of this Contingent Income Auto-Callable Security.

## Analysis

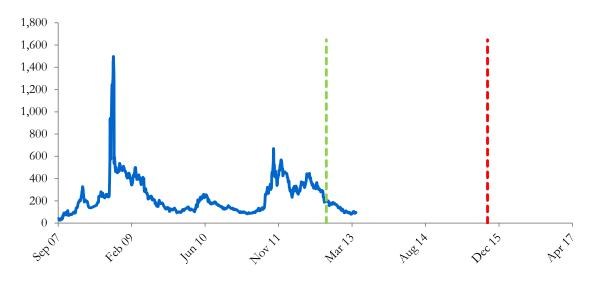
The 10.00% coupon rate on this Contingent Income Auto-Callable Security is higher than those paid by Morgan Stanley on its straight debts but, in addition to Morgan Stanley's credit risk, investors bear the risk that, 1) the note may be called; 2) the note may pay zero coupon because of the coupon contingency; 3) and the note will be converted into shares of Apple, Inc.'s stock when Apple, Inc.'s stock is worth substantially less than the face value of the note.

Investors purchasing these autocallable phoenix notes effectively sell contingent put options to Morgan Stanley and post the note's issue price as collateral to secure satisfaction of the investors' obligations under the option contracts. Morgan Stanley pays investors a contingent coupon that is part payment for the put options and part interest on the investors' posted collateral. This Contingent Income Auto-Callable Security is fairly priced if and only if the difference between the contingent coupon and interest paid on Morgan Stanley's straight debt equals the value of the contingent put options investors are giving to Morgan Stanley. Whether this Contingent Income Auto-Callable Security is suitable or not is identically equivalent to whether selling put options on the reference stock at the option premium being paid by Morgan Stanley was suitable for the investor.

#### Morgan Stanley's Stock Price

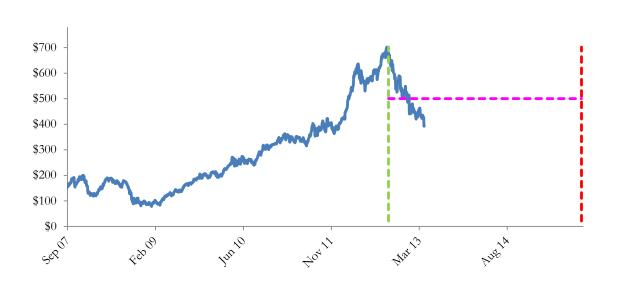


The graph above shows the adjusted closing price of the issuer Morgan Stanley for the past several years. The stock price of the issuer is an indication of the financial strength of Morgan Stanley. The adjusted price shown above incorporates any stock split, reverse stock split, etc.



Credit default swap (CDS) rates are the market price that investors require to bear credit risk of an issuer such as Morgan Stanley. CDS rates are usually given in basis points (bps). One basis point equals 0.01%. Higher CDS rates reflect higher perceived credit risk, higher required yields, and therefore lower market value of Morgan Stanley's debt, including outstanding Contingent Income Auto-Callable Security. Fluctuations in Morgan Stanley's CDS rate impact the market value of the notes in the secondary market.

#### Apple, Inc.'s Stock Price

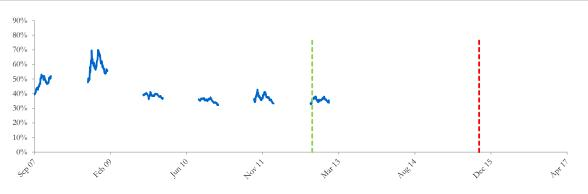


The graph above shows the historical levels of Apple, Inc.'s stock for the past several years. The final payoff of this note is determined by Apple, Inc.'s stock price at maturity. Higher fluctuations in Apple, Inc.'s stock price correspond to a greater uncertainty in the final payout of this Contingent Income Auto-Callable Security.

#### **Realized Payoff**

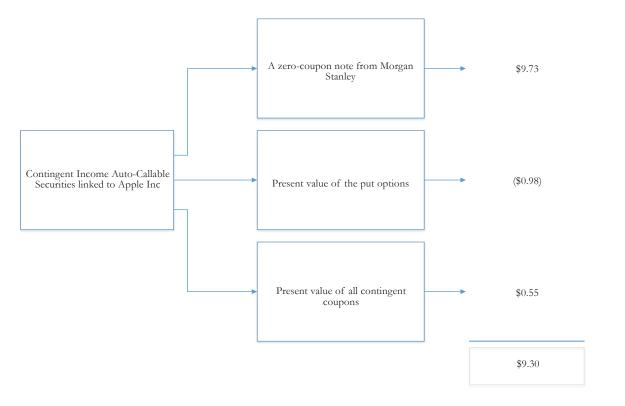
This product will mature on October 5, 2015.

## Reference Asset Apple, Inc.'s Stock's Implied Volatility



The annualized implied volatility of Apple, Inc.'s stock on September 28, 2012 was 35.91%, meaning that options contracts on Apple, Inc.'s stock were trading at prices that reflect an expected annual volatility of 35.91%. The bigher the implied volatility, the larger the expected fluctuations of Apple, Inc.'s stock price and of the Note's market value during the life of the Notes.

#### Decomposition of this Contingent Income Auto-Callable Security



This note can be decomposed into different components, and each component can be valued separately. The chart above shows the value of each component of this Contingent Income Auto-Callable Security.

- Delta measures the sensitivity of the price of the note to the Apple, Inc.'s stock price on September 28, 2012.
  CDS rates can be considered a measure of the probability that an issuer will default over a certain period of time and the likely loss given a default. The lower the CDS rate, the lower the default probability. CDS rate is given in basis points (1 basis point equals 0.01%), and is considered as a market premium, on top of the risk-free rate, that investors require to insure against a potential default.
  Fair price evaluation is based on the Black-Scholes model of the Apple, Inc.'s stock on September 28, 2012.
  Calculated payout at maturity is only an approximation, and may differ from actual payouts at maturity.
  Our evaluation does not include any transaction fees, broker commissions, or liquidity discounts on the notes.

©2012 Securities Litigation and Consulting Group. All Rights Reserved. This research report and its contents are for informational and educational purposes only. The views and opinions on this document are those of the authors and should not be considered investment advice. Decisions based on information obtained from this document are your sole responsibility, and before making any decision on the basis of this information, you should consider whether the information is appropriate in light of your particular investment needs, objectives and financial circumstances. Investors should seek financial advice regarding the suitability of investing in any securities or following any investment strategies.