

### Structured Product Details

Name Reverse Exchangeable Notes linked to General Motors

Corporation

\$1.68 million Issue Size Issue Price \$1,000 3 Months Term **Annualized Coupon** 17.25%

**Pricing Date** May 27, 2008 Issue Date May 30, 2008 Valuation Date August 26, 2008 August 29, 2008 Maturity Date

**JPMorgan** Issuer 74.19 bps 2.62% CDS Rate Swap Rate

General Motors Corpora-Reference Asset tion's stock \$17.42 Initial Level \$12.19 Trigger Price Conversion Price \$10.04 **Dividend Rate** 5.58% Implied Volatility 66.96% Delta1 0.45

\$928.79 Fair Price at Issue Realized Return -85.92%

CUSIP 48123M2V3 SEC Link www.sec.gov/Archives/edgar/data/19617/000089109208002837/e31786-424b2.

## Related Research

#### Research Papers:

www.slcg.com/research.php

- "Are Structured Products Suitable for Retail Investors?" December 2006.
- "Structured Products in the Aftermath of Lehman Brothers," November 2009.
- "What TiVo and JP Morgan Teach Us about Reverse Convertibles," June 2010.

# Geng Deng, Ph.D., FRM

Director, SLCG (+1) 703.890.0741 GengDeng@slcg.com

# Reverse Exchangeable Notes linked to General Motors Corporation

# Description

Report Prepared On: 12/05/12

JPMorgan issued \$1.68 million of Reverse Exchangeable Notes linked to General Motors Corporation on May 30, 2008 at \$1,000 per note.

These notes are JPMorgan-branded reverse convertibles. Reverse convertibles pay periodic interest coupons and at maturity convert into shares of the reference security if the price of the reference stock at the notes' maturity is below its price when the notes were issued and had closed below a specified "trigger" during the term of the notes.

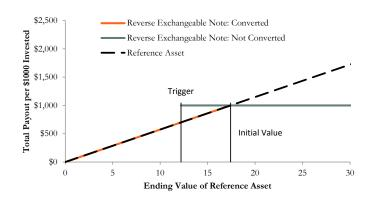
These 3-month notes pay monthly coupons at an annualized rate of 17.25%. In addition to the monthly coupons, at maturity on August 29, 2008 investors will receive the market value of 57.41 shares of General Motors Corporation's stock if on August 26, 2008 General Motors Corporation's stock price closes below \$17.42 (General Motors Corporation's stock price on May 27, 2008) and had ever closed at or below \$12.19 during the term of the notes. Otherwise, investors will receive the \$1,000 face value per note.

# Valuation

This JPMorgan reverse convertible linked to General Motors Corporation's stock can be valued as a combination of a note from JPMorgan and a short down-and-in, at-the-money put option on General Motors Corporation's stock. For reasonable valuation inputs this note was worth \$928.79 per \$1,000 when it was issued on May 30, 2008 because investors were effectively being paid only \$34.61 for giving JPMorgan an option which was worth

There is no active secondary market for most structured products. Structured products, including this note, therefore are much less liquid than simple stocks, bonds, notes and mutual funds. Investors are likely to receive less than the structured product's estimated market value if they try to sell the structured product prior to maturity. Our valuations do not incorporate this relative lack of liquidity and therefore should be considered an upper bound on the value of the structured product.

#### Payoff Curve at Maturity

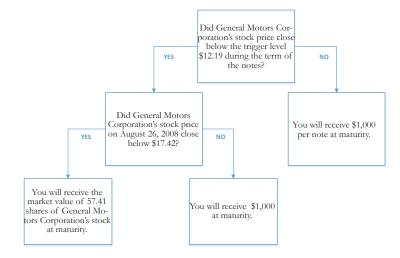


The payoff diagram shows the final payoff of this note given General Motors Corporation's stock price (horizontal axis). For comparison, the dashed line shows the payoff if you invested in General Motors Corporation's stock directly.

#### Principal Payback Table

General Motors Cor- poration's Stock	Converted Note Payoff	Non-Con- verted Note Payoff
\$0.00	\$0.00	
\$1.74	\$100.00	
\$3.48	\$200.00	
\$5.23	\$300.00	
\$6.97	\$400.00	
\$8.71	\$500.00	
\$10.45	\$600.00	
\$12.19	\$700.00	\$1,000.00
\$13.94	\$800.00	\$1,000.00
\$15.68	\$900.00	\$1,000.00
\$17.42	\$1,000.00	\$1,000.00
\$19.16	\$1,000.00	\$1,000.00
\$20.90	\$1,000.00	\$1,000.00
\$22.65	\$1,000.00	\$1,000.00
\$24.39	\$1,000.00	\$1,000.00
\$26.13	\$1,000.00	\$1,000.00

#### Maturity Payoff Diagram



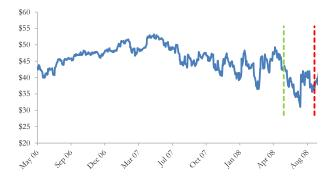
The contingent payoffs of this Reverse Exchangeable Note.

# **Analysis**

This reverse convertible's 17.25% coupon rate is higher than the yield JPMorgan paid on its straight debt but, in addition to JPMorgan's credit risk, investors bear the risk that they will receive shares of General Motors Corporation's stock when they are worth substantially less than the face value of the note at maturity.

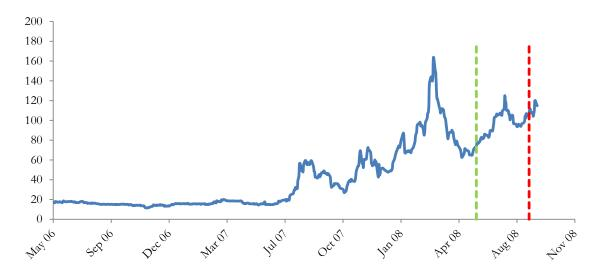
Investors purchasing reverse convertibles effectively sell put options to JPMorgan and post the note's issue price as collateral to secure satisfaction of the investors' obligations under the option contracts. JPMorgan pays investors a "coupon" that is part payment for the put options and part interest on the investors' posted collateral. This reverse convertible is fairly priced if and only if the excess of the reverse convertible's "coupon rate" above the interest JPMorgan pays on its straight debt equals the value of the put option investors are giving to JPMorgan. Whether the reverse convertible is suitable or not is equivalent to whether selling put options on the reference stock at the option premium being paid by JPMorgan was suitable for the investor.

#### JPMorgan's Stock Price



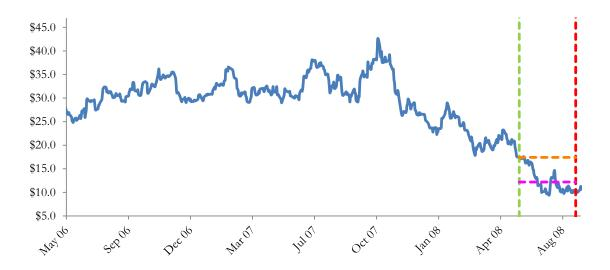
The graph above shows the adjusted closing price of the issuer JPMorgan for the past several years. The stock price of the issuer is an indication of the financial strength of JPMorgan. The adjusted price shown above incorporates any stock split, reverse stock split, etc.

## JPMorgan's CDS Rate



Credit default swap (CDS) rates are the market price that investors require to bear credit risk of an issuer such as JPMorgan. CDS rates are usually given in basis points (bps). One basis point equals 0.01%. Higher CDS rates reflect higher perceived credit risk, higher required yields, and therefore lower market value of JPMorgan's debt, including outstanding Reverse Exchangeable Note. Fluctuations in JPMorgan's CDS rate impact the market value of the notes in the secondary market.

#### General Motors Corporation's Stock Price

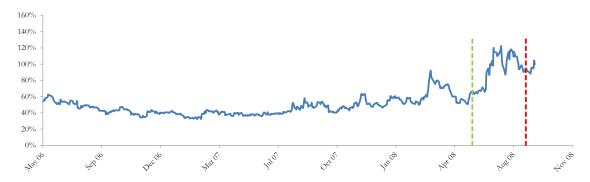


The graph above shows the historical levels of General Motors Corporation's stock for the past several years. The final payoff of this note is determined by General Motors Corporation's stock price at maturity. Higher fluctuations in General Motors Corporation's stock price correspond to a greater uncertainty in the final payout of this Reverse Exchangeable Note.

#### Realized Payoff

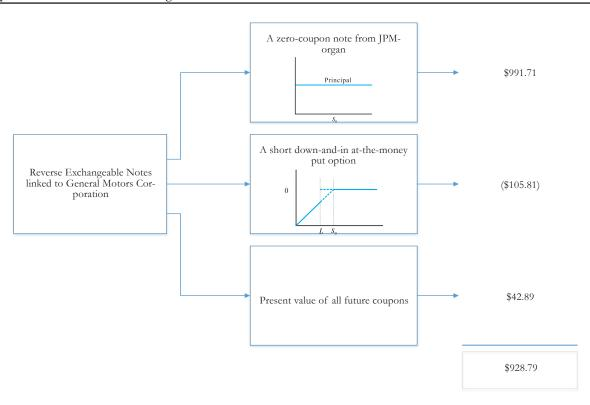
This note matured on August 29, 2008 and investors received \$576.35 per note (or equal to the value of 57.41 shares of General Motors Corporation stock's closing price on August 26, 2008).

## Reference Asset General Motors Corporation's Stock's Implied Volatility



The annualized implied volatility of General Motors Corporation's stock on May 27, 2008 was 66.96%, meaning that options contracts on General Motors Corporation's stock were trading at prices that reflect an expected annual volatility of 66.96%. The higher the implied volatility, the larger the expected fluctuations of General Motors Corporation's stock price and of the Note's market value during the life of the Notes.

#### Decomposition of this Reverse Exchangeable Note



This note can be decomposed into different components, and each component can be valued separately. The chart above shows the value of each component of this Reverse Exchangeable Note.

- Delta measures the sensitivity of the price of the note to the General Motors Corporation's stock price on May 27, 2008.
  CDS rates can be considered a measure of the probability that an issuer will default over a certain period of time and the likely loss given a default. The lower the CDS rate, the lower the default probability. CDS rate is given in basis points (1 basis point equals 0.01%), and is considered as a market premium, on top of the risk-free rate, that investors require to insure against a potential default.
  Fair price evaluation is based on the Black-Scholes model of the General Motors Corporation's stock on May 27, 2008.
  Calculated payout at maturity is only an approximation, and may differ from actual payouts at maturity.
  Our evaluation does not include any transaction fees, broker commissions, or liquidity discounts on the notes.