

## **Structured Product Details**

Reverse Exchangeable Notes linked to Elan Corporation, Plc.

Issue Size Issue Price \$1,000 Term 6 Months **Annualized Coupon** 20.00% Pricing Date June 26, 2007

Issue Date June 29, 2007 Valuation Date December 24, 2007 **Maturity Date** December 28, 2007

JPMorgan Issuer CDS Rate 4.63 bps 5.30% Swap Rate

Reference Asset Elan Corporation, Plc.'s \$22.00 Initial Level Trigger Price \$17.60 Conversion Price \$21.81 **Dividend Rate** 0.00% 48.50% Implied Volatility Delta1 0.42

Fair Price at Issue \$956.44 Realized Return 20.01%

CUSIP 48123JD63 www.sec.gov/Archives/edgar/ data/19617/000089109207002633/ SEC Link

e27739 424b2.htm

## Related Research

#### Research Papers:

www.slcg.com/research.php

- "Are Structured Products Suitable for Retail Investors?" December 2006.
- "Structured Products in the Aftermath of Lehman Brothers," November 2009.
- "What TiVo and JP Morgan Teach Us about Reverse Convertibles," June 2010.

# Reverse Exchangeable Notes linked to Elan Corporation, Plc.

# Description

Report Prepared On: 12/05/12

JPMorgan issued \$280,000 of Reverse Exchangeable Notes linked to Elan Corporation, Plc. on June 29, 2007 at \$1,000 per note.

These notes are JPMorgan-branded reverse convertibles. Reverse convertibles pay periodic interest coupons and at maturity convert into shares of the reference security if the price of the reference stock at the notes' maturity is below its price when the notes were issued and had closed below a specified "trigger" during the term of the notes.

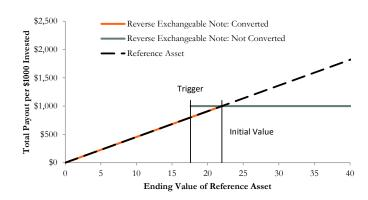
These 6-month notes pay monthly coupons at an annualized rate of 20.00%. In addition to the monthly coupons, at maturity on December 28, 2007 investors will receive the market value of 45.45 shares of Elan Corporation, Plc.'s stock if on December 24, 2007 Elan Corporation, Plc.'s stock price closes below \$22.00 (Elan Corporation, Plc.'s stock price on June 26, 2007) and had ever closed at or below \$17.60 during the term of the notes. Otherwise, investors will receive the \$1,000 face value per note.

## Valuation

This JPMorgan reverse convertible linked to Elan Corporation, Plc.'s stock can be valued as a combination of a note from JPMorgan and a short down-and-in, at-the-money put option on Elan Corporation, Plc.'s stock. For reasonable valuation inputs this note was worth \$956.44 per \$1,000 when it was issued on June 29, 2007 because investors were effectively being paid only \$72.35 for giving JPMorgan an option which was worth \$115.92.

There is no active secondary market for most structured products. Structured products, including this note, therefore are much less liquid than simple stocks, bonds, notes and mutual funds. Investors are likely to receive less than the structured product's estimated market value if they try to sell the structured product prior to maturity. Our valuations do not incorporate this relative lack of liquidity and therefore should be considered an upper bound on the value of the structured product.

### Payoff Curve at Maturity



The payoff diagram shows the final payoff of this note given Elan Corporation, Plc.'s stock price (horizontal axis). For comparison, the dashed line shows the payoff if you invested in Elan Corporation, Plc.'s stock directly.

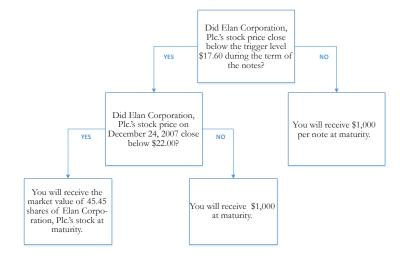
Geng Deng, Ph.D., FRM

Director, SLCG (+1) 703.890.0741 GengDeng@slcg.com

#### Principal Payback Table

Elan Corporation, Plc.'s Stock	Converted Note Payoff	Non-Con- verted Note Payoff
\$0.00	\$0.00	
\$2.20	\$100.00	
\$4.40	\$200.00	
\$6.60	\$300.00	
\$8.80	\$400.00	
\$11.00	\$500.00	
\$13.20	\$600.00	
\$15.40	\$700.00	
\$17.60	\$800.00	\$1,000.00
\$19.80	\$900.00	\$1,000.00
\$22.00	\$1,000.00	\$1,000.00
\$24.20	\$1,000.00	\$1,000.00
\$26.40	\$1,000.00	\$1,000.00
\$28.60	\$1,000.00	\$1,000.00
\$30.80	\$1,000.00	\$1,000.00
\$33.00	\$1,000.00	\$1,000.00

### Maturity Payoff Diagram



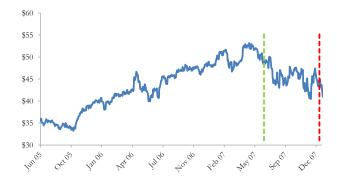
The contingent payoffs of this Reverse Exchangeable Note.

# **Analysis**

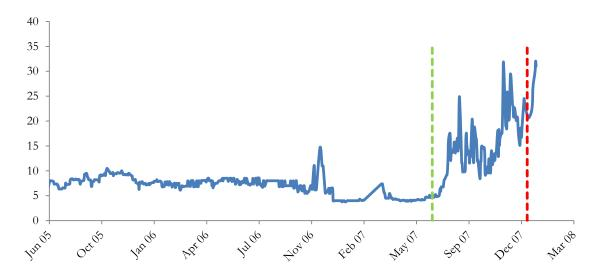
This reverse convertible's 20.00% coupon rate is higher than the yield JPMorgan paid on its straight debt but, in addition to JPMorgan's credit risk, investors bear the risk that they will receive shares of Elan Corporation, Plc's stock when they are worth substantially less than the face value of the note at maturity.

Investors purchasing reverse convertibles effectively sell put options to JPMorgan and post the note's issue price as collateral to secure satisfaction of the investors' obligations under the option contracts. JPMorgan pays investors a "coupon" that is part payment for the put options and part interest on the investors' posted collateral. This reverse convertible is fairly priced if and only if the excess of the reverse convertible's "coupon rate" above the interest JPMorgan pays on its straight debt equals the value of the put option investors are giving to JPMorgan. Whether the reverse convertible is suitable or not is equivalent to whether selling put options on the reference stock at the option premium being paid by JPMorgan was suitable for the investor.

## JPMorgan's Stock Price

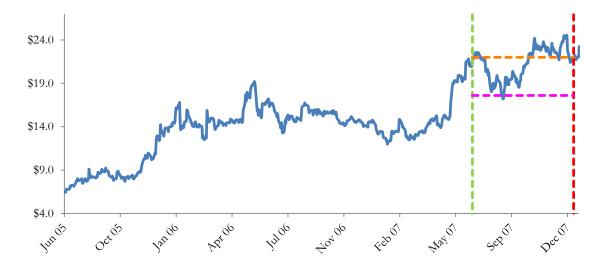


The graph above shows the adjusted closing price of the issuer JPMorgan for the past several years. The stock price of the issuer is an indication of the financial strength of JPMorgan. The adjusted price shown above incorporates any stock split, reverse stock split, etc.



Credit default swap (CDS) rates are the market price that investors require to bear credit risk of an issuer such as JPMorgan. CDS rates are usually given in basis points (bps). One basis point equals 0.01%. Higher CDS rates reflect higher perceived credit risk, higher required yields, and therefore lower market value of JPMorgan's debt, including outstanding Reverse Exchangeable Note. Fluctuations in JPMorgan's CDS rate impact the market value of the notes in the secondary market.

#### Elan Corporation, Plc.'s Stock Price

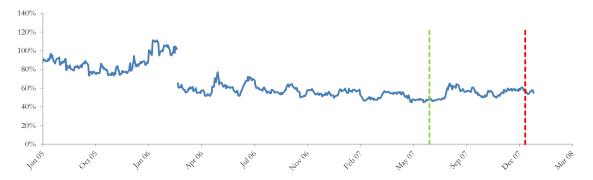


The graph above shows the historical levels of Elan Corporation, Plc.'s stock for the past several years. The final payoff of this note is determined by Elan Corporation, Plc.'s stock price at maturity. Higher fluctuations in Elan Corporation, Plc.'s stock price correspond to a greater uncertainty in the final payout of this Reverse Exchangeable Note.

### Realized Payoff

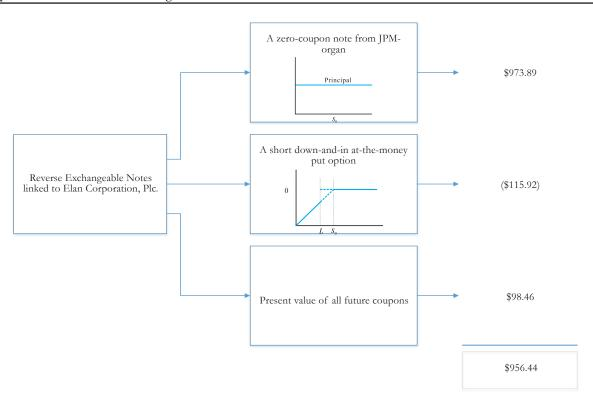
This note matured on December 28, 2007 and investors received \$991.36 per note (or equal to the value of 45.45 shares of Elan Corporation, Plc. stock's closing price on December 24, 2007).

## Reference Asset Elan Corporation, Plc.'s Stock's Implied Volatility



The annualized implied volatility of Elan Corporation, Plc.'s stock on June 26, 2007 was 48.50%, meaning that options contracts on Elan Corporation, Plc.'s stock were trading at prices that reflect an expected annual volatility of 48.50%. The higher the implied volatility, the larger the expected fluctuations of Elan Corporation, Plc.'s stock price and of the Note's market value during the life of the Notes.

### Decomposition of this Reverse Exchangeable Note



This note can be decomposed into different components, and each component can be valued separately. The chart above shows the value of each component of this Reverse Exchangeable Note.

- 1. Delta measures the sensitivity of the price of the note to the Elan Corporation, Plc's stock price on June 26, 2007.

  2. CDS rates can be considered a measure of the probability that an issuer will default over a certain period of time and the likely loss given a default. The lower the CDS rate, the lower the default probability. CDS rate is given in basis points (1 basis point equals 0.01%), and is considered as a market premium, on top of the risk-free rate, that investors require to insure against a potential default.

  3. Fair price evaluation is based on the Black-Scholes model of the Elan Corporation, Plc's stock on June 26, 2007.

  4. Calculated payout at maturity is only an approximation, and may differ from actual payouts at maturity.

  5. Our evaluation does not include any transaction fees, broker commissions, or liquidity discounts on the notes.