

Structured Product Details

Name	Buffered Accelerated Market Participation Securities linked to iShares MSCI Brazil Index fund	
Issue Size	\$66,000	
Issue Price	\$1,000	
Term	15 Months	
Annualized Cou	1900 0.00%	
Pricing Date	June 22, 2011	
Issue Date	June 27, 2011	
Valuation Date	September 24, 2012	
Maturity Date	September 27, 2012	
Issuer	HSBC	
CDS Rate	38.74 bps	
Swap Rate	0.70%	
Reference Asse Initial Level Dividend Ra Implied Vola Delta ¹	fund \$70.77 te 4.98% tility 27.69%	
Delta ⁻	0.56	
Fair Price at Iss	sue \$949.88	
Realized Return	n -8.82%	
CUSIP SEC Link	4042K1JG9 www.sec.gov/Archives/edgar/ data/83246/000114420411037547/ v226957_424b2.htm	

Report Prepared On: 08/02/13

Buffered Accelerated Market Participation Securities linked to iShares MSCI Brazil Index fund

Structured Products Research Report

Description

HSBC issued \$66,000 of Buffered Accelerated Market Participation Securities linked to iShares MSCI Brazil Index fund on June 27, 2011 at \$1,000 per note.

These notes are HSBC-branded Buffered PLUS securities that do not pay periodic coupons, but instead pay a single amount at maturity depending on the final level of iShares MSCI Brazil Index fund.

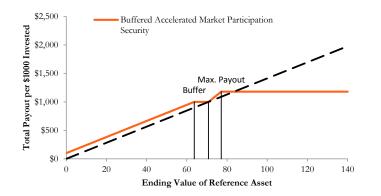
If on September 24, 2012 iShares MSCI Brazil Index fund's share price is higher than \$70.77, but lower than \$77.14, the notes pay a return equal to the percentage increase in iShares MSCI Brazil Index fund multiplied by 2.0, up to a cap of 18.00%. If on September 24, 2012 the refe is below \$70.77 but not below \$63.69, investors receive \$1,000 face value per note. If iShares MSCI Brazil Index fund's share price on September 24, 2012 is lower than \$63.69, investors receive face value per note reduced by the amount the reference asset is below \$63.69 as a percent of the initial level, \$70.77.

Valuation

This product can be valued as a combination of a note from HSBC, one short out-of-themoney put option, two long at-the-money call options, and two short out-of-the-money call options. For reasonable valuation inputs this note was worth \$949.88 when it was issued on June 27, 2011 because the value of the options investors gave HSBC plus the interest investors would have received on HSBC's straight debt was worth \$50.12 more than the options investors received from HSBC.

There is no active secondary market for most structured products. Structured products, including this note, therefore are much less liquid than simple stocks, bonds, notes and mutual funds. Investors are likely to receive less than the structured product's estimated market value if they try to sell the structured product prior to maturity. Our valuations do not incorporate this relative lack of liquidity and therefore should be considered an upper bound on the value of the structured product.

Payoff Curve at Maturity



The payoff diagram shows the final payoff of this note given iShares MSCI Brazil Index fund's share price (horizontial axis). For comparison, the dashed line shows the payoff if you invested in iShares MSCI Brazil Index fund directly.

Related Research

Research Papers:

www.slcg.com/research.php

- "Are Structured Products Suitable for Retail Investors?" December 2006.
- *"Structured Products in the Aftermath of Lehman Brothers,"* November 2009.
- "What TiVo and JP Morgan Teach Us about Reverse Convertibles," June 2010.

Tim Husson, Ph.D., Senior Financial Economist, SLCG (+1) 703.890.0743 TimHusson@slcg.com

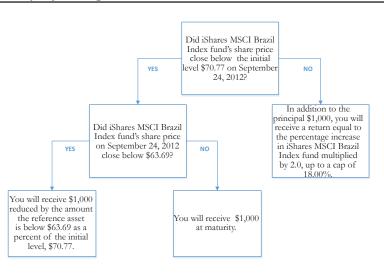
FIND SLCG STRUCTURED PRODUCTS RESEARCH AT www.SLCG.com

© 2012 SECURITIES LITIGATION & CONSULTING GROUP. ALL RIGHTS RESERVED. 3998 FAIR RIDGE DRIVE, SUITE 250, FAIRFAX, VA 22033 | MAIN (703) 246-9380 | INFO@SLCG.COM 100 WILSHIRE BLVD, SUITE 950, SANTA MONICA, CA 90401 | MAIN (310) 917-1075

Principal Payback Table

iShares MSCI Brazil Index fund	Note Payoff
\$0.00	\$100.00
\$7.08	\$200.00
\$14.15	\$300.00
\$21.23	\$400.00
\$28.31	\$500.00
\$35.39	\$600.00
\$42.46	\$700.00
\$49.54	\$800.00
\$56.62	\$900.00
\$63.69	\$1,000.00
\$70.77	\$1,000.00
\$77.85	\$1,180.00
\$84.92	\$1,180.00
\$92.00	\$1,180.00
\$99.08	\$1,180.00
\$106.16	\$1,180.00

Maturity Payoff Diagram

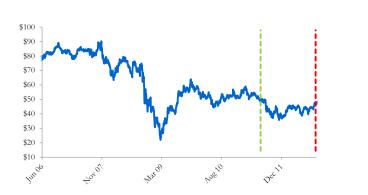


The contingent payoffs of this Buffered Accelerated Market Participation Security.

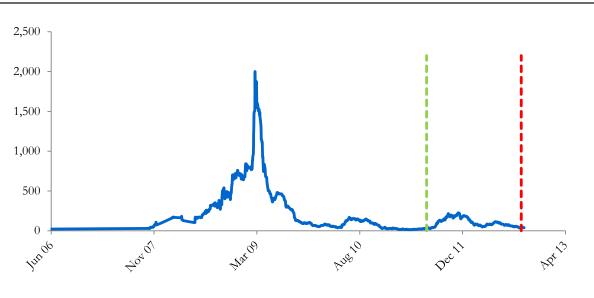
Analysis

This Buffered Accelerated Market Participation Security pays investors the increase in iShares MSCI Brazil Index fund multiplied by 2.0 capped at 18.00%, but if iShares MSCI Brazil Index fund declines over the term of the note, investors will suffer losses equal to the percentage decline in iShares MSCI Brazil Index fund. In addition, investors bear the credit risk of HSBC. Investors purchasing this Buffered Accelerated Market Participation Security effectively sell at-the-money put and out-of-the-money call options to HSBC, buy at-the-money call options, and a zero-coupon note from HSBC. This Buffered Accelerated Market Participation Security is fairly priced if and only if the market value of the options investors received from HSBC equals the market value of the options investors gave HSBC plus the interest investors would have received on HSBC's straight debt.

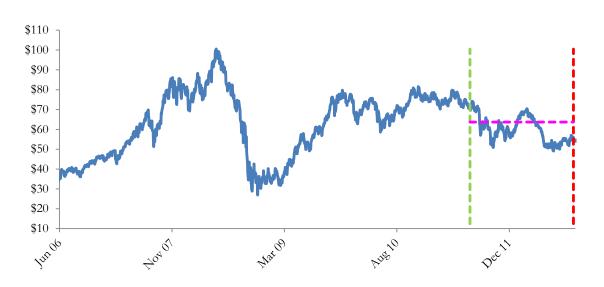
HSBC's Stock Price



The graph above shows the adjusted closing price of the issuer HSBC for the past several years. The stock price of the issuer is an indication of the financial strength of HSBC. The adjusted price shown above incorporates any stock split, reverse stock split, etc.



Credit default swap (CDS) rates are the market price that investors require to bear credit risk of an issuer such as HSBC. CDS rates are usually given in basis points (bps). One basis point equals 0.01%. Higher CDS rates reflect bigher perceived credit risk, bigher required yields, and therefore lower market value of HSBC's debt, including outstanding Buffered Accelerated Market Participation Security. Fluctuations in HSBC's CDS rate impact the market value of the notes in the secondary market.

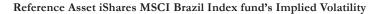


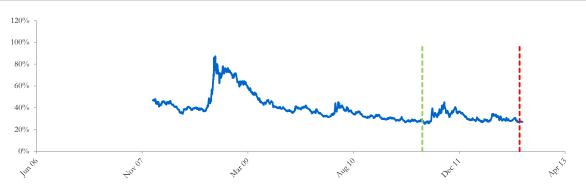
iShares MSCI Brazil Index fund's Share Price

The graph above shows the historical levels of iShares MSCI Brazil Index fund for the past several years. The final payoff of this note is determined by iShares MSCI Brazil Index fund's share price car maturity. Higher fluctuations in iShares MSCI Brazil Index fund's share price correspond to a greater uncertainty in the final payout of this Buffered Accelerated Market Participation Security.

Realized Payoff

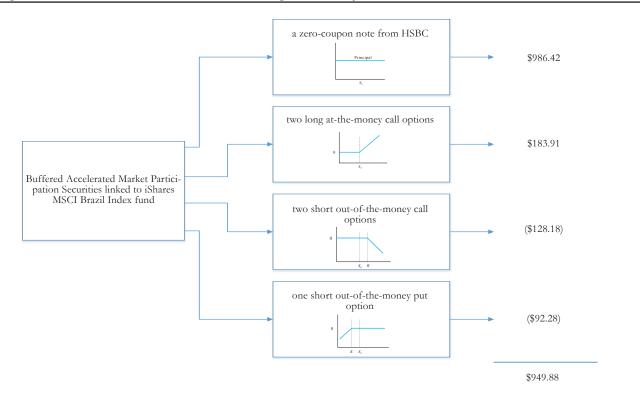
This note matured on September 27, 2012 and investors received \$890.66 per note.





The annualized implied volatility of iShares MSCI Brazil Index fund on June 22, 2011 was 27.69%, meaning that options contracts on iShares MSCI Brazil Index fund were trading at prices that reflect an expected annual volatility of 27.69%. The higher the implied volatility, the larger the expected fluctuations of iShares MSCI Brazil Index fund's share price and of the Note's market value during the life of the Notes.

Decomposition of this Buffered Accelerated Market Participation Security



This note can be decomposed into different components, and each component can be valued separately. The chart above shows the value of each component of this Buffered Accelerated Market Participation Security.

- Delta measures the sensitivity of the price of the note to the iShares MSCI Brazil Index fund's share price on June 22, 2011.
 CDS rates can be considered a measure of the probability that an issuer will default over a certain period of time and the likely loss given a default. The lower the CDS rate, the lower the default probability. CDS rate is given in basis points (1 basis point equals 0.01%), and is considered as a market premium, on top of the risk-free rate, that investors require to insure against a potential default.
 Fair price evaluation is based on the Black-Scholes model of the iShares MSCI Brazil Index fund on June 22, 2011.
 Calculated payout at maturity is only an approximation, and may differ from actual payouts at maturity.
 Our evaluation does not include any transaction fees, broker commissions, or liquidity discounts on the notes.

©2012 Securities Litigation and Consulting Group. All Rights Reserved. This research report and its contents are for informational and educational purposes only. The views and opinions on this document are those of the authors and should not be considered investment advice. Decisions based on information obtained from this document are your sole responsibility, and before making any decision on the basis of this information, you should consider whether the information is appropriate in light of your particular investment needs, objectives and financial circumstances. Investors should seek financial advice regarding the suitability of investing in any securities or following any investment strategies.