

Structured Product Details

Name
Buffered Enhanced Participation
Equity Securities linked to iShares
MSCI Emerging Markets Index

| Fund | Fund | Size | \$367,000 | Sisue Price | \$1,000 | Term | 22 Months | Annualized Coupon | 0.00%

 Pricing Date
 March 27, 2013

 Issue Date
 April 4, 2013

 Valuation Date
 January 15, 2015

 Maturity Date
 January 21, 2015

 Issuer
 Credit Suisse

 CDS Rate
 53.99 bps

 Swap Rate
 0.48%

Reference Asset

Initial Level
Dividend Rate
Implied Volatility
Delta¹

Shares MSCI Emerging
Markets Index Fund
\$42.69
\$20.19%
20.19%
0.53

Fair Price at Issue \$983.03

CUSIP 22546T4J7 SEC Link www.sec.gov/Archives/edgar/ data/1053092/000095010313002051/ dp37280_424b2-k277.htm

Related Research

Research Papers:

www.slcg.com/research.php

- "Are Structured Products Suitable for Retail Investors?" December 2006.
- "Structured Products in the Aftermath of Lehman Brothers," November 2009.
- "What TiVo and JP Morgan Teach Us about Reverse Convertibles," June 2010.

Buffered Enhanced Participation Equity Securities linked to iShares MSCI Emerging Markets Index Fund

Description

Report Prepared On: 08/02/13

Credit Suisse issued \$367,000 of Buffered Enhanced Participation Equity Securities linked to iShares MSCI Emerging Markets Index Fund on April 4, 2013 at \$1,000 per note.

These notes are Credit Suisse-branded Buffered PLUS securities that do not pay periodic coupons, but instead pay a single amount at maturity depending on the final level of iShares MSCI Emerging Markets Index Fund.

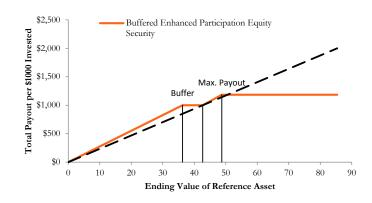
If on January 15, 2015 iShares MSCI Emerging Markets Index Fund's share price is higher than \$42.69, but lower than \$48.75, the notes pay a return equal to the percentage increase in iShares MSCI Emerging Markets Index Fund multiplied by 1.3, up to a cap of 18.46%. If on January 15, 2015 the refe is below \$42.69 but not below \$36.29, investors receive \$1,000 face value per note. If iShares MSCI Emerging Markets Index Fund's share price on January 15, 2015 is lower than \$36.29, investors receive face value per note reduced by 1.18 times the amount the reference asset is below \$36.29 as a percent of the initial level, \$42.69.

Valuation

This product can be valued as a combination of a note from Credit Suisse, 1.18 short out-of-the-money put options, 1.3 long at-the-money call options, and 1.3 short out-of-the-money call options. For reasonable valuation inputs this note was worth \$983.03 when it was issued on April 4, 2013 because the value of the options investors gave Credit Suisse plus the interest investors would have received on Credit Suisse's straight debt was worth \$16.97 more than the options investors received from Credit Suisse.

There is no active secondary market for most structured products. Structured products, including this note, therefore are much less liquid than simple stocks, bonds, notes and mutual funds. Investors are likely to receive less than the structured product's estimated market value if they try to sell the structured product prior to maturity. Our valuations do not incorporate this relative lack of liquidity and therefore should be considered an upper bound on the value of the structured product.

Payoff Curve at Maturity



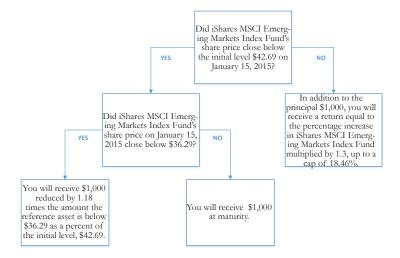
The payoff diagram shows the final payoff of this note given iShares MSCI Emerging Markets Index Fund's share price (horizontal axis). For comparison, the dashed line shows the payoff if you invested in iShares MSCI Emerging Markets Index Fund directly.

Tim Husson, Ph.D., Senior Financial Economist, SLCG (+1) 703.890.0743 TimHusson@slcg.com

Principal Payback Table

iShares MSCI Emerging Markets Index Fund	Note Payoff
\$0.00	\$0.00
\$4.27	\$117.65
\$8.54	\$235.29
\$12.81	\$352.94
\$17.08	\$470.59
\$21.35	\$588.24
\$25.61	\$705.88
\$29.88	\$823.53
\$34.15	\$941.18
\$38.42	\$1,000.00
\$42.69	\$1,000.00
\$46.96	\$1,130.00
\$51.23	\$1,184.60
\$55.50	\$1,184.60
\$59.77	\$1,184.60
\$64.04	\$1,184.60

Maturity Payoff Diagram

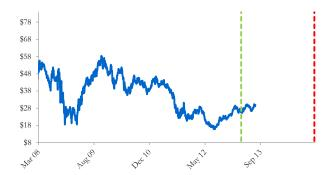


The contingent payoffs of this Buffered Enhanced Participation Equity Security.

Analysis

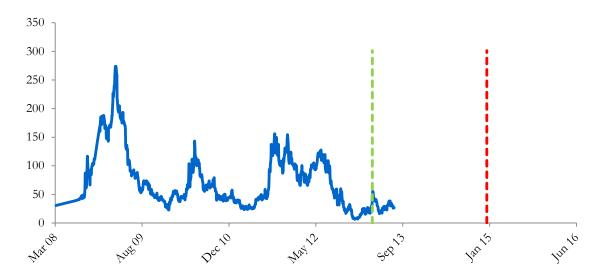
This Buffered Enhanced Participation Equity Security pays investors the increase in iShares MSCI Emerging Markets Index Fund multiplied by 1.3 capped at 18.46%, but if iShares MSCI Emerging Markets Index Fund declines over the term of the note, investors will suffer losses equal to the percentage decline in iShares MSCI Emerging Markets Index Fund. In addition, investors bear the credit risk of Credit Suisse. Investors purchasing this Buffered Enhanced Participation Equity Security effectively sell at-the-money put and out-of-the-money call options to Credit Suisse, buy at-the-money call options, and a zero-coupon note from Credit Suisse. This Buffered Enhanced Participation Equity Security is fairly priced if and only if the market value of the options investors received from Credit Suisse equals the market value of the options investors gave Credit Suisse plus the interest investors would have received on Credit Suisse's straight debt.

Credit Suisse's Stock Price



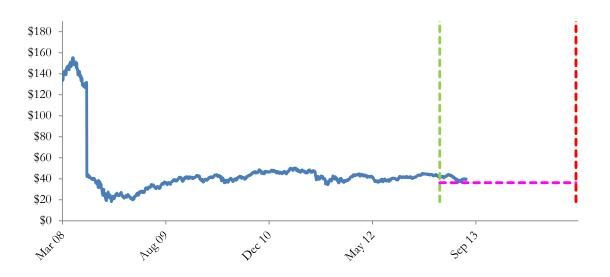
The graph above shows the adjusted closing price of the issuer Credit Suisse for the past several years. The stock price of the issuer is an indication of the financial strength of Credit Suisse. The adjusted price shown above incorporates any stock split, reverse stock split, etc.

Credit Suisse's CDS Rate



Credit default swap (CDS) rates are the market price that investors require to bear credit risk of an issuer such as Credit Suisse. CDS rates are usually given in basis points (bps). One basis point equals 0.01%. Higher CDS rates reflect higher perceived credit risk, higher required yields, and therefore lower market value of Credit Suisse's debt, including outstanding Buffered Enhanced Participation Equity Security. Fluctuations in Credit Suisse's CDS rate impact the market value of the notes in the secondary market.

iShares MSCI Emerging Markets Index Fund's Share Price

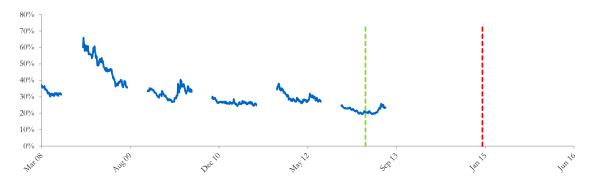


The graph above shows the historical levels of iShares MSCI Emerging Markets Index Fund for the past several years. The final payoff of this note is determined by iShares MSCI Emerging Markets Index Fund's share price at maturity. Higher fluctuations in iShares MSCI Emerging Markets Index Fund's share price correspond to a greater uncertainty in the final payout of this Buffered Enhanced Participation Equity Security.

Realized Payoff

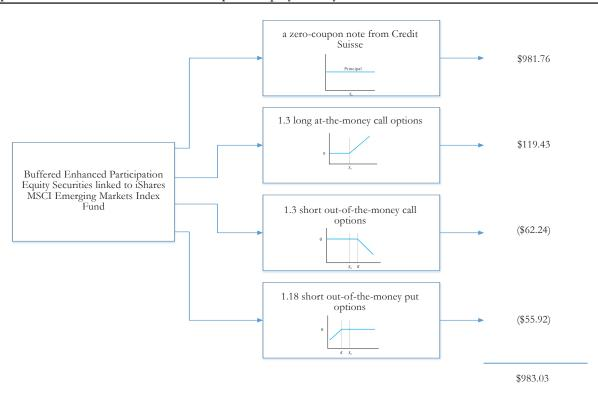
This product will mature on January 21, 2015.

Reference Asset iShares MSCI Emerging Markets Index Fund's Implied Volatility



The annualized implied volatility of iSbares MSCI Emerging Markets Index Fund on March 27, 2013 was 20.19%, meaning that options contracts on iSbares MSCI Emerging Markets Index Fund were trading at prices that reflect an expected annual volatility of 20.19%. The higher the implied volatility, the larger the expected fluctuations of iSbares MSCI Emerging Markets Index Fund's share price and of the Note's market value during the life of the Notes.

Decomposition of this Buffered Enhanced Participation Equity Security



This note can be decomposed into different components, and each component can be valued separately. The chart above shows the value of each component of this Buffered Enhanced Participation Equity Security.

- 1. Delta measures the sensitivity of the price of the note to the iShares MSCI Emerging Markets Index Fund's share price on March 27, 2013.

 2. CDS rates can be considered a measure of the probability that an issuer will default over a certain period of time and the likely loss given a default. The lower the CDS rate, the lower the default probability. CDS rate is given in basis points (1 basis point equals 0.01%), and is considered as a market premium, on top of the risk-free rate, that investors require to insure against a potential default.

 3. Fair price evaluation is based on the Black-Scholes model of the iShares MSCI Emerging Markets Index Fund on March 27, 2013.

 4. Calculated payout at maturity is only an approximation, and may differ from actual payouts at maturity.

 5. Our evaluation does not include any transaction fees, broker commissions, or liquidity discounts on the notes.