

#### **Structured Product Details**

Name Reverse Convertible Notes linked to Eagle Bulk Shipping Inc.

 $\begin{array}{lll} \textbf{Issue Size} & \$500,000 \\ \textbf{Issue Price} & \$1,000 \\ \textbf{Term} & 6 \ \text{Months} \\ \textbf{Annualized Coupon} & 19.50\% \end{array}$ 

Pricing Date February 27, 2008
Issue Date March 4, 2008
Valuation Date August 27, 2008
Maturity Date September 3, 2008

IssuerCredit SuisseCDS Rate102.62 bpsSwap Rate2.99%

Reference Asset Eagle Bulk Shipping Inc.'s stock
Initial Level \$27.80
Trigger Price \$22.24
Conversion Price \$25.94
Dividend Rate 6.88%
Implied Volatility 40.37%
Delta¹ 0.48

Fair Price at Issue \$964.04 Realized Return 6.46%

CUSIP 22542DDE7
SEC Link www.sec.gov/Archives/edgar/
data/1053092/000104746098001024/
a2183229z424b2.htm

## Related Research

#### Research Papers:

www.slcg.com/research.php

- "Are Structured Products Suitable for Retail Investors?" December 2006.
- "Structured Products in the Aftermath of Lehman Brothers," November 2009.
- 'What TiVo and JP Morgan Teach Us about Reverse Convertibles," June 2010.

# Reverse Convertible Notes linked to Eagle Bulk Shipping Inc.

# Description

Report Prepared On: 12/13/12

Credit Suisse issued \$500,000 of Reverse Convertible Notes linked to Eagle Bulk Shipping Inc. on March 4, 2008 at \$1,000 per note.

These notes are Credit Suisse-branded reverse convertibles. Reverse convertibles pay periodic interest coupons and at maturity convert into shares of the reference security if the price of the reference stock at the notes' maturity is below its price when the notes were issued and had closed below a specified "trigger" during the term of the notes.

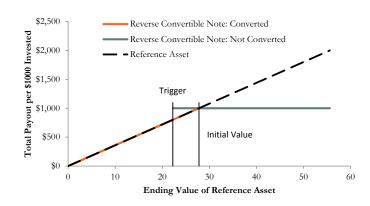
These 6-month notes pay monthly coupons at an annualized rate of 19.50%. In addition to the monthly coupons, at maturity on September 3, 2008 investors will receive the market value of 35.97 shares of Eagle Bulk Shipping Inc.'s stock if on August 27, 2008 Eagle Bulk Shipping Inc.'s stock price closes below \$27.80 (Eagle Bulk Shipping Inc.'s stock price on February 27, 2008) and had ever closed at or below \$22.24 during the term of the notes. Otherwise, investors will receive the \$1,000 face value per note.

#### Valuation

This Credit Suisse reverse convertible linked to Eagle Bulk Shipping Inc.'s stock can be valued as a combination of a note from Credit Suisse and a short down-and-in, at-themoney put option on Eagle Bulk Shipping Inc.'s stock. For reasonable valuation inputs this note was worth \$964.04 per \$1,000 when it was issued on March 4, 2008 because investors were effectively being paid only \$76.46 for giving Credit Suisse an option which was worth \$112.42.

There is no active secondary market for most structured products. Structured products, including this note, therefore are much less liquid than simple stocks, bonds, notes and mutual funds. Investors are likely to receive less than the structured product's estimated market value if they try to sell the structured product prior to maturity. Our valuations do not incorporate this relative lack of liquidity and therefore should be considered an upper bound on the value of the structured product.

#### Payoff Curve at Maturity



The payoff diagram shows the final payoff of this note given Eagle Bulk Shipping Inc.'s stock price (horizontal axis). For comparison, the dashed line shows the payoff if you invested in Eagle Bulk Shipping Inc.'s stock directly.

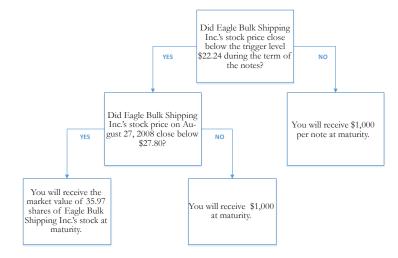
Geng Deng, Ph.D., FRM

Director, SLCG (+1) 703.890.0741 GengDeng@slcg.com

#### Principal Payback Table

Eagle Bulk Shipping Inc.'s Stock	Converted Note Payoff	Non-Con- verted Note Payoff
\$0.00	\$0.00	
\$2.78	\$100.00	
\$5.56	\$200.00	
\$8.34	\$300.00	
\$11.12	\$400.00	
\$13.90	\$500.00	
\$16.68	\$600.00	
\$19.46	\$700.00	
\$22.24	\$800.00	\$1,000.00
\$25.02	\$900.00	\$1,000.00
\$27.80	\$1,000.00	\$1,000.00
\$30.58	\$1,000.00	\$1,000.00
\$33.36	\$1,000.00	\$1,000.00
\$36.14	\$1,000.00	\$1,000.00
\$38.92	\$1,000.00	\$1,000.00
\$41.70	\$1,000.00	\$1,000.00

#### Maturity Payoff Diagram



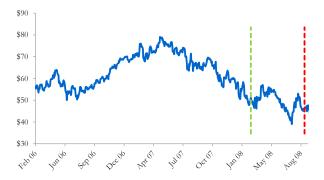
The contingent payoffs of this Reverse Convertible Note.

# **Analysis**

This reverse convertible's 19.50% coupon rate is higher than the yield Credit Suisse paid on its straight debt but, in addition to Credit Suisse's credit risk, investors bear the risk that they will receive shares of Eagle Bulk Shipping Inc.'s stock when they are worth substantially less than the face value of the note at maturity.

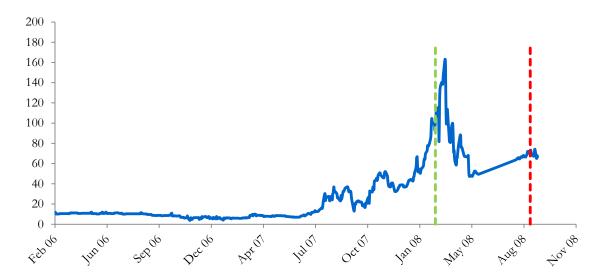
Investors purchasing reverse convertibles effectively sell put options to Credit Suisse and post the note's issue price as collateral to secure satisfaction of the investors' obligations under the option contracts. Credit Suisse pays investors a "coupon" that is part payment for the put options and part interest on the investors' posted collateral. This reverse convertible is fairly priced if and only if the excess of the reverse convertible's "coupon rate" above the interest Credit Suisse pays on its straight debt equals the value of the put option investors are giving to Credit Suisse. Whether the reverse convertible is suitable or not is equivalent to whether selling put options on the reference stock at the option premium being paid by Credit Suisse was suitable for the investor.

#### Credit Suisse's Stock Price



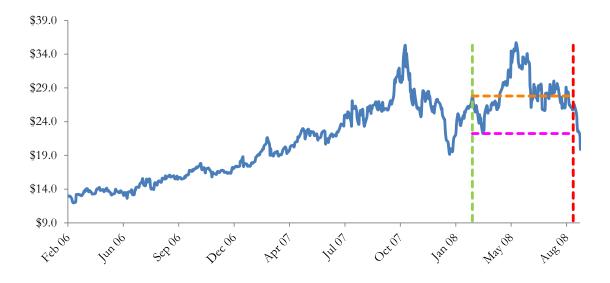
The graph above shows the adjusted closing price of the issuer Credit Suisse for the past several years. The stock price of the issuer is an indication of the financial strength of Credit Suisse. The adjusted price shown above incorporates any stock split, reverse stock split, etc.

### Credit Suisse's CDS Rate



Credit default swap (CDS) rates are the market price that investors require to bear credit risk of an issuer such as Credit Suisse. CDS rates are usually given in basis points (bps). One basis point equals 0.01%. Higher CDS rates reflect higher perceived credit risk, higher required yields, and therefore lower market value of Credit Suisse's debt, including outstanding Reverse Convertible Note. Fluctuations in Credit Suisse's CDS rate impact the market value of the notes in the secondary market.

#### Eagle Bulk Shipping Inc.'s Stock Price

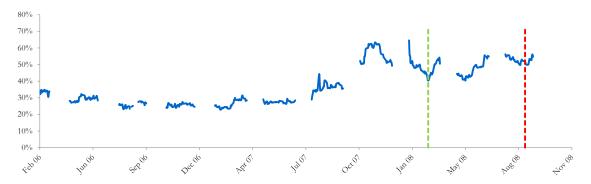


The graph above shows the historical levels of Eagle Bulk Shipping Inc.'s stock for the past several years. The final payoff of this note is determined by Eagle Bulk Shipping Inc.'s stock price at maturity. Higher fluctuations in Eagle Bulk Shipping Inc.'s stock price correspond to a greater uncertainty in the final payout of this Reverse Convertible Note.

#### Realized Payoff

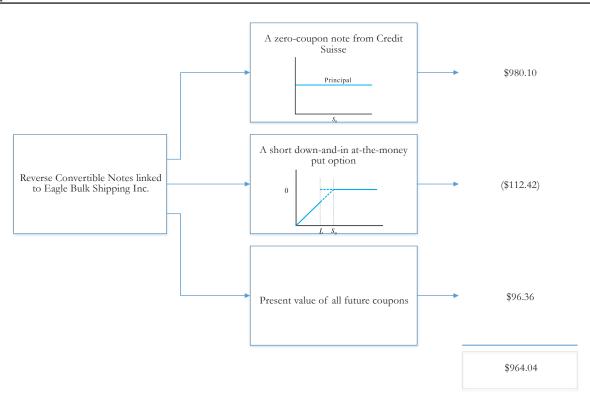
This note matured on September 3, 2008 and investors received \$933.09 per note (or equal to the value of 35.97 shares of Eagle Bulk Shipping Inc. stock's closing price on August 27, 2008).

## Reference Asset Eagle Bulk Shipping Inc.'s Stock's Implied Volatility



The annualized implied volatility of Eagle Bulk Shipping Inc.'s stock on February 27, 2008 was 40.37%, meaning that options contracts on Eagle Bulk Shipping Inc.'s stock were trading at prices that reflect an expected annual volatility of 40.37%. The higher the implied volatility, the larger the expected fluctuations of Eagle Bulk Shipping Inc.'s stock price and of the Note's market value during the life of the Notes.

#### Decomposition of this Reverse Convertible Note



This note can be decomposed into different components, and each component can be valued separately. The chart above shows the value of each component of this Reverse Convertible Note.

- Delta measures the sensitivity of the price of the note to the Eagle Bulk Shipping Inc.'s stock price on February 27, 2008.
   CDS rates can be considered a measure of the probability that an issuer will default over a certain period of time and the likely loss given a default. The lower the CDS rate, the lower the default probability. CDS rate is given in basis points (1 basis point equals 0.01%), and is considered as a market premium, on top of the risk-free rate, that investors require to insure against a potential default.
   Fair price evaluation is based on the Black-Scholes model of the Eagle Bulk Shipping Inc.'s stock on February 27, 2008.
   Calculated payout at maturity is only an approximation, and may differ from actual payouts at maturity.
   Our evaluation does not include any transaction fees, broker commissions, or liquidity discounts on the notes.