

Structured Product Details

Name Reverse Convertible Notes linked to SunPower Corp.

 Issue Size
 \$2.00 million

 Issue Price
 \$1,000

 Term
 3 Months

 Annualized Coupon
 19.00%

 Pricing Date
 January 28, 2008

IssuerBarclaysCDS Rate60.05 bpsSwap Rate3.23%

Reference Asset SunPower Corp.'s stock

 Initial Level
 \$72.20

 Trigger Price
 \$43.32

 Conversion Price
 \$72.20

 Dividend Rate
 0.00%

 Implied Volatility
 83.55%

 Delta¹
 0.4

Fair Price at Issue \$930.61 Realized Return 20.82%

CUSIP 06738G5M8
SEC Link www.sec.gov/Archives/edgar/
data/312070/000119312508014614/d424b2.htm

Related Research

Research Papers:

www.slcg.com/research.php

- "Are Structured Products Suitable for Retail Investors?" December 2006.
- "Structured Products in the Aftermath of Lehman Brothers," November 2009.
- 'What TiVo and JP Morgan Teach Us about Reverse Convertibles," June 2010.

Reverse Convertible Notes linked to SunPower Corp.

Description

Report Prepared On: 12/09/12

Barclays issued \$2.00 million of Reverse Convertible Notes linked to SunPower Corp. on January 31, 2008 at \$1,000 per note.

These notes are Barclays-branded reverse convertibles. Reverse convertibles pay periodic interest coupons and at maturity convert into shares of the reference security if the price of the reference stock at the notes' maturity is below its price when the notes were issued and had closed below a specified "trigger" during the term of the notes.

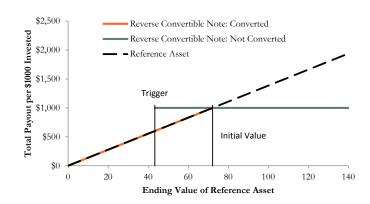
These 3-month notes pay monthly coupons at an annualized rate of 19.00%. In addition to the monthly coupons, at maturity on April 30, 2008 investors will receive the market value of 13.85 shares of SunPower Corp.'s stock if on April 25, 2008 SunPower Corp.'s stock price closes below \$72.20 (SunPower Corp.'s stock price on January 28, 2008) and had ever closed at or below \$43.32 during the term of the notes. Otherwise, investors will receive the \$1,000 face value per note.

Valuation

This Barclays reverse convertible linked to SunPower Corp.'s stock can be valued as a combination of a note from Barclays and a short down-and-in, at-the-money put option on SunPower Corp.'s stock. For reasonable valuation inputs this note was worth \$930.61 per \$1,000 when it was issued on January 31, 2008 because investors were effectively being paid only \$37.47 for giving Barclays an option which was worth \$106.86.

There is no active secondary market for most structured products. Structured products, including this note, therefore are much less liquid than simple stocks, bonds, notes and mutual funds. Investors are likely to receive less than the structured product's estimated market value if they try to sell the structured product prior to maturity. Our valuations do not incorporate this relative lack of liquidity and therefore should be considered an upper bound on the value of the structured product.

Payoff Curve at Maturity



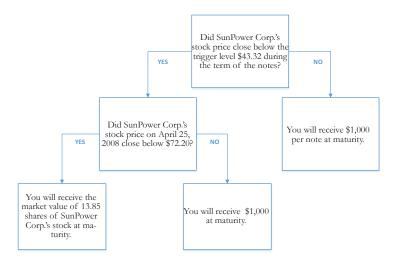
The payoff diagram shows the final payoff of this note given SunPower Corp.'s stock price (borizontal axis). For comparison, the dashed line shows the payoff if you invested in SunPower Corp.'s stock directly.

Geng Deng, Ph.D., FRM

Director, SLCG (+1) 703.890.0741 GengDeng@slcg.com Maturity Payoff Diagram

Principal Payback Table

SunPower Corp.'s Stock	Converted Note Payoff	Non-Con- verted Note Payoff
\$0.00	\$0.00	
\$7.22	\$100.00	
\$14.44	\$200.00	
\$21.66	\$300.00	
\$28.88	\$400.00	
\$36.10	\$500.00	
\$43.32	\$600.00	\$1,000.00
\$50.54	\$700.00	\$1,000.00
\$57.76	\$800.00	\$1,000.00
\$64.98	\$900.00	\$1,000.00
\$72.20	\$1,000.00	\$1,000.00
\$79.42	\$1,000.00	\$1,000.00
\$86.64	\$1,000.00	\$1,000.00
\$93.86	\$1,000.00	\$1,000.00
\$101.08	\$1,000.00	\$1,000.00
\$108.30	\$1,000.00	\$1,000.00



The contingent payoffs of this Reverse Convertible Note.

Analysis

This reverse convertible's 19.00% coupon rate is higher than the yield Barclays paid on its straight debt but, in addition to Barclays's credit risk, investors bear the risk that they will receive shares of SunPower Corp.'s stock when they are worth substantially less than the face value of the note at maturity.

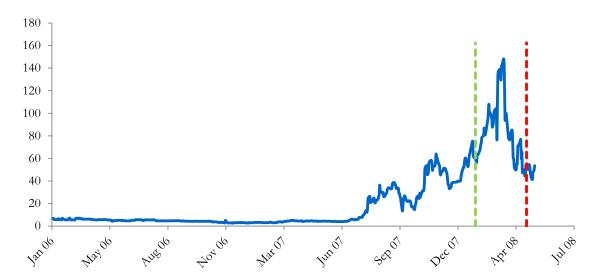
Investors purchasing reverse convertibles effectively sell put options to Barclays and post the note's issue price as collateral to secure satisfaction of the investors' obligations under the option contracts. Barclays pays investors a "coupon" that is part payment for the put options and part interest on the investors' posted collateral. This reverse convertible is fairly priced if and only if the excess of the reverse convertible's "coupon rate" above the interest Barclays pays on its straight debt equals the value of the put option investors are giving to Barclays. Whether the reverse convertible is suitable or not is equivalent to whether selling put options on the reference stock at the option premium being paid by Barclays was suitable for the investor.

Barclays's Stock Price



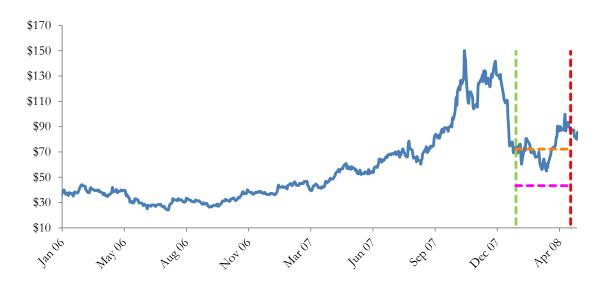
The graph above shows the adjusted closing price of the issuer Barclays for the past several years. The stock price of the issuer is an indication of the financial strength of Barclays. The adjusted price shown above incorporates any stock split, reverse stock split, etc.

Barclays's CDS Rate



Credit default swap (CDS) rates are the market price that investors require to bear credit risk of an issuer such as Barclays. CDS rates are usually given in basis points (bps). One basis point equals 0.01%. Higher CDS rates reflect higher perceived credit risk, higher required yields, and therefore lower market value of Barclays's debt, including outstanding Reverse Convertible Note. Fluctuations in Barclays's CDS rate impact the market value of the notes in the secondary market.

SunPower Corp.'s Stock Price

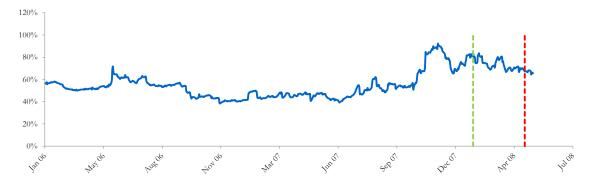


The graph above shows the historical levels of SunPower Corp.'s stock for the past several years. The final payoff of this note is determined by SunPower Corp.'s stock price at maturity. Higher fluctuations in SunPower Corp.'s stock price correspond to a greater uncertainty in the final payout of this Reverse Convertible Note.

Realized Payoff

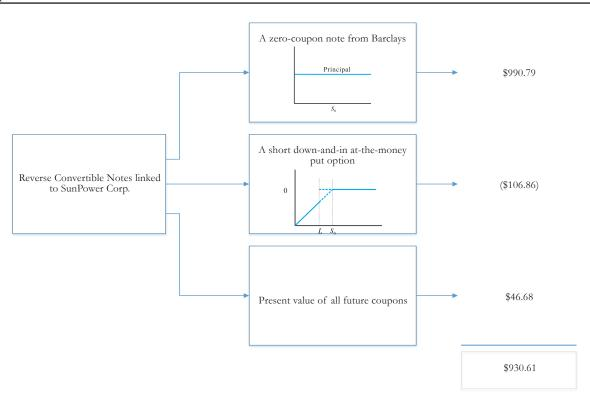
This note matured on April 30, 2008 and investors received \$1,000.00 per note.

Reference Asset SunPower Corp.'s Stock's Implied Volatility



The annualized implied volatility of SunPower Corp.'s stock on January 28, 2008 was 83.55%, meaning that options contracts on SunPower Corp.'s stock were trading at prices that reflect an expected annual volatility of 83.55%. The higher the implied volatility, the larger the expected fluctuations of SunPower Corp.'s stock price and of the Note's market value during the life of the Notes.

Decomposition of this Reverse Convertible Note



This note can be decomposed into different components, and each component can be valued separately. The chart above shows the value of each component of this Reverse Convertible Note.

- Delta measures the sensitivity of the price of the note to the SunPower Corp's stock price on January 28, 2008.
 CDS rates can be considered a measure of the probability that an issuer will default over a certain period of time and the likely loss given a default. The lower the CDS rate, the lower the default probability. CDS rate is given in basis points (1 basis point equals 0.01%), and is considered as a market premium, on top of the risk-free rate, that investors require to insure against a potential default.
 Fair price evaluation is based on the Black-Scholes model of the SunPower Corp's stock on January 28, 2008.
 Calculated payout at maturity is only an approximation, and may differ from actual payouts at maturity.
 Our evaluation does not include any transaction fees, broker commissions, or liquidity discounts on the notes.