

Structured Product Details

Name Reverse Exchangeable Notes linked to JDS Uniphase Corp.

 Issue Size
 \$573,000

 Issue Price
 \$1,000

 Term
 3 Months

 Annualized Coupon
 24.29%

Pricing Date June 9, 2011
Issue Date June 14, 2011
Valuation Date September 9, 2011
Maturity Date September 14, 2011

IssuerBank of MontrealCDS Rate96.96 bpsSwap Rate0.25%

Reference Asset JDS Uniphase Corp.'s stock

 Initial Level
 \$17.36

 Trigger Price
 \$13.02

 Conversion Price
 \$12.34

 Dividend Rate
 0.00%

 Implied Volatility
 52.38%

 Delta¹
 0.45

Fair Price at Issue \$978.41 Realized Return -65.16%

CUSIP 06366QNX1 SEC Link www.sec.gov//archives/edgar/ data/927971/000121465911001988/ c10112424b2.htm

Related Research

#### Research Papers:

www.slcg.com/research.php

- "Are Structured Products Suitable for Retail Investors?" December 2006.
- "Structured Products in the Aftermath of Lehman Brothers," November 2009.
- 'What TiVo and JP Morgan Teach Us about Reverse Convertibles," June 2010.

# Reverse Exchangeable Notes linked to IDS Uniphase Corp.

# Description

Report Prepared On: 01/29/13

Bank of Montreal issued \$573,000 of Reverse Exchangeable Notes linked to JDS Uniphase Corp. on June 14, 2011 at \$1,000 per note.

These notes are Bank of Montreal-branded reverse convertibles. Reverse convertibles pay periodic interest coupons and at maturity convert into shares of the reference security if the price of the reference stock at the notes' maturity is below its price when the notes were issued and had closed below a specified "trigger" during the term of the notes.

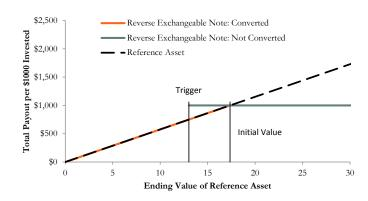
These 3-month notes pay monthly coupons at an annualized rate of 24.29%. In addition to the monthly coupons, at maturity on September 14, 2011 investors will receive the market value of 57.60 shares of JDS Uniphase Corp.'s stock if on September 9, 2011 JDS Uniphase Corp.'s stock price closes below \$17.36 (JDS Uniphase Corp.'s stock price on June 9, 2011) and had ever closed at or below \$13.02 during the term of the notes. Otherwise, investors will receive the \$1,000 face value per note.

## Valuation

This Bank of Montreal reverse convertible linked to JDS Uniphase Corp.'s stock can be valued as a combination of a note from Bank of Montreal and a short down-and-in, at-the-money put option on JDS Uniphase Corp.'s stock. For reasonable valuation inputs this note was worth \$978.41 per \$1,000 when it was issued on June 14, 2011 because investors were effectively being paid only \$57.56 for giving Bank of Montreal an option which was worth \$79.15.

There is no active secondary market for most structured products. Structured products, including this note, therefore are much less liquid than simple stocks, bonds, notes and mutual funds. Investors are likely to receive less than the structured product's estimated market value if they try to sell the structured product prior to maturity. Our valuations do not incorporate this relative lack of liquidity and therefore should be considered an upper bound on the value of the structured product.

#### Payoff Curve at Maturity



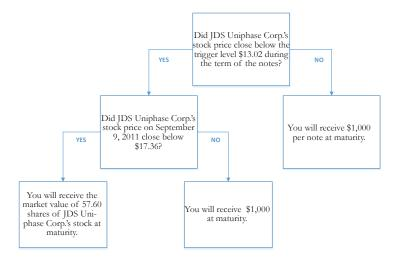
The payoff diagram shows the final payoff of this note given JDS Uniphase Corp.'s stock price (horizontal axis). For comparison, the dashed line shows the payoff if you invested in JDS Uniphase Corp.'s stock directly

Geng Deng, Ph.D., FRM

Director, SLCG (+1) 703.890.0741 GengDeng@slcg.com

## Maturity Payoff Diagram

JDS Uniphase Corp.'s Stock	Converted Note Payoff	Non-Con- verted Note Payoff
\$0.00	\$0.00	
\$1.74	\$100.00	
\$3.47	\$200.00	
\$5.21	\$300.00	
\$6.94	\$400.00	
\$8.68	\$500.00	
\$10.42	\$600.00	
\$12.15	\$700.00	
\$13.89	\$800.00	\$1,000.00
\$15.62	\$900.00	\$1,000.00
\$17.36	\$1,000.00	\$1,000.00
\$19.10	\$1,000.00	\$1,000.00
\$20.83	\$1,000.00	\$1,000.00
\$22.57	\$1,000.00	\$1,000.00
\$24.30	\$1,000.00	\$1,000.00
\$26.04	\$1,000.00	\$1,000.00



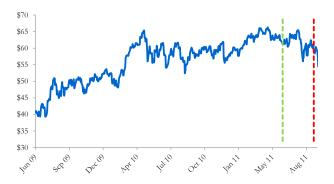
The contingent payoffs of this Reverse Exchangeable Note.

# Analysis

This reverse convertible's 24.29% coupon rate is higher than the yield Bank of Montreal paid on its straight debt but, in addition to Bank of Montreal's credit risk, investors bear the risk that they will receive shares of JDS Uniphase Corp.'s stock when they are worth substantially less than the face value of the note at maturity.

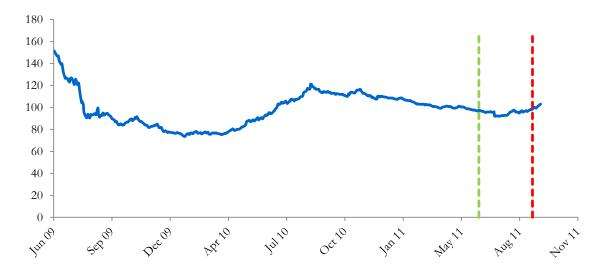
Investors purchasing reverse convertibles effectively sell put options to Bank of Montreal and post the note's issue price as collateral to secure satisfaction of the investors' obligations under the option contracts. Bank of Montreal pays investors a "coupon" that is part payment for the put options and part interest on the investors' posted collateral. This reverse convertible is fairly priced if and only if the excess of the reverse convertible's "coupon rate" above the interest Bank of Montreal pays on its straight debt equals the value of the put option investors are giving to Bank of Montreal. Whether the reverse convertible is suitable or not is equivalent to whether selling put options on the reference stock at the option premium being paid by Bank of Montreal was suitable for the investor.

#### Bank of Montreal's Stock Price



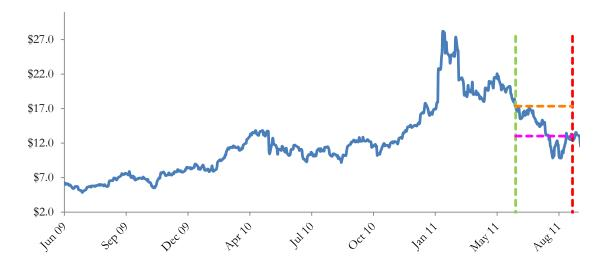
The graph above shows the adjusted closing price of the issuer Bank of Montreal for the past several years. The stock price of the issuer is an indication of the financial strength of Bank of Montreal. The adjusted price shown above incorporates any stock split, reverse stock split, etc.

# Bank of Montreal's CDS Rate



Credit default swap (CDS) rates are the market price that investors require to bear credit risk of an issuer such as Bank of Montreal. CDS rates are usually given in basis points (bps). One basis point equals 0.01%. Higher CDS rates reflect higher perceived credit risk, higher required yields, and therefore lower market value of Bank of Montreal's debt, including outstanding Reverse Exchangeable Note. Fluctuations in Bank of Montreal's CDS rate impact the market value of the notes in the secondary market.

#### JDS Uniphase Corp.'s Stock Price

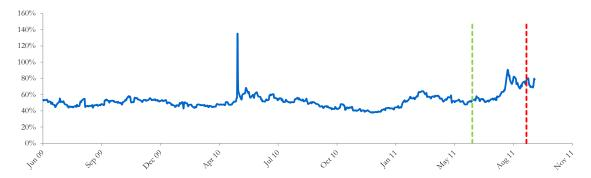


The graph above shows the historical levels of JDS Uniphase Corp.'s stock for the past several years. The final payoff of this note is determined by JDS Uniphase Corp.'s stock price at maturity. Higher fluctuations in JDS Uniphase Corp.'s stock price correspond to a greater uncertainty in the final payout of this Reverse Exchangeable Note.

### Realized Payoff

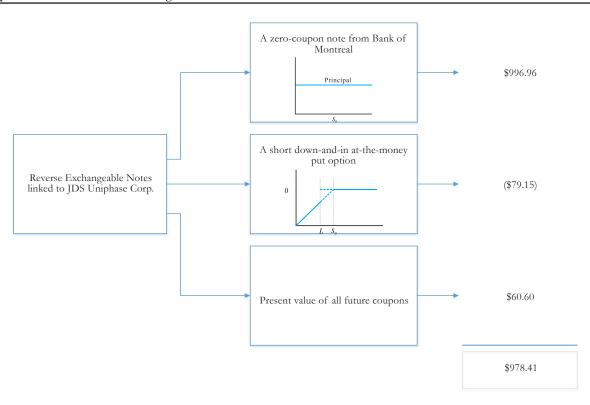
This note matured on September 14, 2011 and investors received \$710.95 per note (or equal to the value of 57.60 shares of JDS Uniphase Corp. stock's closing price on September 9, 2011).

# Reference Asset JDS Uniphase Corp.'s Stock's Implied Volatility



The annualized implied volatility of JDS Uniphase Corp.'s stock on June 9, 2011 was 52.38%, meaning that options contracts on JDS Uniphase Corp.'s stock were trading at prices that reflect an expected annual volatility of 52.38%. The higher the implied volatility, the larger the expected fluctuations of JDS Uniphase Corp.'s stock price and of the Note's market value during the life of the Notes.

#### Decomposition of this Reverse Exchangeable Note



This note can be decomposed into different components, and each component can be valued separately. The chart above shows the value of each component of this Reverse Exchangeable Note.

- Delta measures the sensitivity of the price of the note to the JDS Uniphase Corp's stock price on June 9, 2011.
   CDS rates can be considered a measure of the probability that an issuer will default over a certain period of time and the likely loss given a default. The lower the CDS rate, the lower the default probability. CDS rate is given in basis points (1 basis point equals 0.01%), and is considered as a market premium, on top of the risk-free rate, that investors require to insure against a potential default.
   Fair price evaluation is based on the Black-Scholes model of the JDS Uniphase Corp's stock on June 9, 2011.
   Calculated payout at maturity is only an approximation, and may differ from actual payouts at maturity.
   Our evaluation does not include any transaction fees, broker commissions, or liquidity discounts on the notes.